

Protecting and improving the nation's health

National dental epidemiology programme Oral health survey of 5-year-old children 2018 to 2019

National protocol

Version 2 3 October 2018

This protocol aligns with the British Association for the Study of Community Dentistry (BASCD) diagnostic criteria for caries prevalence surveys and guidance on sampling for surveys of child dental health.

About Public Health England

Public Health England exists to protect and improve the nation's health and wellbeing, and reduce health inequalities. We do this through world-leading science, knowledge and intelligence, advocacy, partnerships and the delivery of specialist public health services. We are an executive agency of the Department of Health and Social Care, and a distinct delivery organisation with operational autonomy. We provide government, local government, the NHS, Parliament, industry and the public with evidence-based professional, scientific and delivery expertise and support.

Public Health England Wellington House 133-155 Waterloo Road London SE1 8UG

Tel: 020 7654 8000 www.gov.uk/phe Twitter: @PHE_uk

Facebook: www.facebook.com/PublicHealthEngland

For queries relating to this document, please contact: Dr Gill Davies qill.davies@phe.gov.uk

OGL

© Crown copyright 2018

You may re-use this information (excluding logos) free of charge in any format or medium, under the terms of the Open Government Licence v3.0. To view this licence, visit OGL. Where we have identified any third party copyright information you will need to obtain permission from the copyright holders concerned.

Published: September 2018

PHE publications

gateway number: 2018388

Corporate member of Plain English Campaign Committed to clearer communication

PHE supports the UN Sustainable Development Goals



Contents

National protocol	1
About Public Health England	2
Contents	3
1. Introduction	4
2. Aim of the survey	4
3. Objectives	5
4. Sample	5
5. Responsibilities	10
6. General conduct of the survey	11
7. Fieldwork	15
8. Collection of data – general information	16
9. Collection of non-clinical data	18
10. Collection of clinical data	22
11. Reporting of data	28
12. References	31
13. Table of appendices	32

1. Introduction

Local authorities have been responsible for gathering information on the health needs of their local populations since April 2013, following the white paper, Equity and Excellence; Liberating the NHS.¹ This imperative is described in the Health and Social Care Act 2012², underpinned by Statutory Instrument 2012 number 3094³, and Commissioning Better Oral Health.⁴

Leadership and structures supporting the former NHS Dental Epidemiology Programme transferred into Public Health England (PHE) on 1 April 2013. This protocol forms part of the support that PHE provides.

The population group for scrutiny for the academic year 2018 to 2019 will be 5-year-olds attending mainstream schools. Biennial surveys of this age group provide an insight into dental health and associated child-rearing practices at a key life stage. The findings will allow local authorities to monitor this age group. The results are a public health outcomes framework (PHOF) indicator, reported as an item on the Single Data List and classified as Official Statistics.

In response to requests by local authorities this protocol allows for the option of running a parallel survey of 5-year-old children attending special support schools in addition to the main survey. The decision about doing this and resourcing the additional fieldwork needs to be taken locally.

This protocol provides a description of the standardised methods that fieldwork teams should use when undertaking the main survey.

2. Aim of the survey

The aim of the survey is to measure the prevalence and severity of dental caries among 5-year-old children within each lower-tier local authority. The resulting reports give details of caries levels and other clinical measures and provide information for local authorities, the NHS and other partners.

This information can be used to:

 enable local authorities to meet their responsibilities with regard to health needs assessments

- inform part of a health needs assessment, particularly joint strategic needs assessments
- provide comparisons with children of the same age in previous years (2008, 2012, 2015 and 2017) to permit monitoring of the PHOF measure
- provide standardised information for comparison locally, regionally, between countries of the UK and internationally
- inform local oral health improvement strategies

3. Objectives

To examine 5-year-old children using caries diagnostic criteria and examination techniques based on those agreed by the British Association for the Study of Community Dentistry (BASCD), for caries prevalence surveys⁵ and using sampling procedures described in BASCD guidance on sampling for surveys of child dental health.⁶

4. Sample

The primary sampling unit will be local authority boundaries at unitary, metropolitan borough or lower-tier levels, as has been the case in all recent surveys of this population group.

In a small number of cases it is not sensible for estimates to be provided for all lowertier local authorities within a large upper-tier local authority. Where there isn't a need for small area estimates there should be discussion between the regional Dental Epidemiology Coordinator (DEC), relevant Consultants in Dental Public Health (CsDPH) and the BASCD statistical advisor to agree a reasonable sampling method to allow for estimates of other geographical areas to be produced.

4.1 Survey population

The main survey population is defined as all those children attending state-funded primary schools of all classifications (excluding special schools) within the local authority who have reached the age of 5 but have not had their 6th birthday on the date of examination. See box 6.9

Age eligible children will have dates of birth that fall within the widest range of dates of birth, September 2012 to June 2014. (See Appendix K, which also helps to identify the narrower ranges for examination dates in each month).

A minimum sample size of 250 examined children is required per lower-tier local authority, from a minimum of 20 mainstream schools. This requirement may be affected by the need for explicit parental consent – see 4.2. The minimum sample size is unlikely to produce a sufficiently large sample to facilitate local planning for many areas, in which case larger samples will be required. Where larger samples are drawn, the children selected may need to be coded as Additional sample A or B or C to allow for valid estimates to be calculated for the local authority area. Details of these requirements and the need for local stratification will be determined by local authorities with advice from consultants in dental public health (CsDPH) in PHE centres, in liaison with dental managers/directors of the agencies undertaking the surveys.

PHE dental epidemiology co-ordinators (DECs) must be informed of proposed sampling methods so that they can confirm their validity, before the survey commences.

[If a survey of children attending special support schools is to be undertaken in parallel with the standard survey, a different sampling method may be required – see Appendix Q]

4.2 Sampling procedure

Discussion is required between local authority commissioners and CsDPH in PHE centres to establish the size and type of sample that is required to meet local needs. For example, specific areas or population groups may be of interest, so enhanced samples may be required. Once this has been agreed the fieldwork team can undertake the sampling process.

Detailed guidance on the required stratified sampling procedures is given in 'British Association for the Study of Community Dentistry (BASCD) guidance on sampling for surveys of child dental health. A BASCD co-ordinated dental epidemiology programme quality standard' (Pine *et al.*, 1997a).⁶ Guidance is provided in the 'Step by step sampling guide' available from www.nwph.net/dentalhealth/ Advice can also be requested from the regional DEC and from Girvan Burnside (g.burnside@liv.ac.uk).

Lists of all state maintained primary schools within each local authority area, and the numbers of pupils attending each, will be required as the first stage in the sampling process.

Special schools should not be included in the main sampling frame or main local authority survey file. [See Appendix Q for guidance if a parallel survey of special support schools is being planned.]

In most local authority areas a two-stage sampling procedure will be required for surveys of 5-year-old children as there are normally more than 20 primary schools covering the local child population.

A stratified sampling method, which takes school size into account, is described in the guidance. The school size bandings and sampling intensity described are guidance only. It may be necessary to alter these to produce suitable numbers of children from whom to seek consent. For example, schools <u>could</u> be divided into those with fewer than 30 children aged 5 and those with 30 or more. All the children in the smaller school would be sampled, while 1 in 2 or 1 in 3 of the larger ones would be sampled. Regardless of the selected size bandings and intensities, it is still essential to calculate the correct proportions of children to be selected from small and large schools in order to ensure the sample is representative of the distribution in the overall population. This is the normal process for the sampling techniques used in previous surveys. Four tables need to be constructed showing how the sample will be structured and copies of these, together with details of the sampling methodology, must be sent to the DEC in the PHE area for agreement before any schools are contacted or children selected.

While sampling, it is advisable to sample 1 or 2 extra schools within each size band. These can then be used as substitutes in case other schools refuse to take part or cannot take part due to unexpected problems. Neither schools nor children should be substituted to compensate for children who do not return explicit, positive consent letters. This would result in a sample that may be larger but would be biased. Effort should be directed towards encouraging and supporting high proportions of parents to return the consent forms.

Note that if ward-level estimates are required, sampling should be undertaken to ensure there is sufficient representation in each ward to be able to produce robust estimates. This does not mean that all schools or all children need to be involved as there are alternative sampling methods which are far more efficient than this. Assistance is available regarding larger samples from DECs.

Contact details of dental epidemiology co-ordinators

PHE centre	Name of DEC	Email address
East Midlands	Jasmine Murphy John Mair Jenkins	jasmine.murphy@phe.gov.uk john.MairJenkins@phe.gov.uk
East of England	Feema Francis	feema.francis@phe.gov.uk
London	Desmond Wright (interim)	desmond.wright@phe.gov.uk
North East	Kamini Shah	kamini.shah@phe.gov.uk
North West	Gill Davies	gill.davies@phe.gov.uk
South East	Anna Ireland	anna.ireland@nhs.net anna.ireland@phe.gov.uk
South West	Paul Harwood	paul.harwood@phe.gov.uk
West Midlands	Anna Hunt	anna.hunt@phe.gov.uk annahunt@nhs.net
Yorkshire and The Humber	Sandra Whiston	sandra.whiston@phe.gov.uk

A note about the General Data Protection Regulations (GDPR) (see Appendix E – Letter from PHE regarding GDPR and health activities in schools):

The key message is that no change is needed to the current ways in which children's personal information is used and shared for these primary school health data collections to be lawful under the GDPR.

GDPR and the lawful basis for the primary school health data collections

The GDPR became UK law on 25 May 2018. It updates and strengthens the ways in which personal data is protected¹. The GDPR is an evolution in data protection legislation rather than a revolution.

All processing of personal data – meaning <u>all aspects</u> of the collection, use and sharing of personal data about identifiable individuals² – must have a lawful basis under the GDPR. Article 6 of the GDPR sets out the range of purposes for which personal data

¹ Further information on the GDPR can be found on the Information Commissioner's Office website: https://ico.org.uk/for-organisations/guide-to-the-general-data-protection-regulation-gdpr 2 https://ico.org.uk/for-organisations/guide-to-the-general-data-protection-regulation-gdpr/key-definitions/

can be lawfully processed. Article 9 sets out the associated conditions for the lawful processing of 'special categories' of personal data, including data about health.

Consent is one of the lawful bases for processing personal data under the GDPR but is <u>not</u> the lawful basis for the primary-school health data collections. Instead, this is provided by varying combinations of the GDPR articles that cover:

- compliance with a legal obligation
- the exercise of official authority
- medical diagnosis or the provision of healthcare or treatment
- public interest in the area of public health

No change is needed to the current ways in which parents are informed of the primary school health data collections for these to be lawful under the GDPR.

GDPR and dental health surveys

All local authorities in England are required to undertake dental surveys as part of a programme of work to help improve the dental health of people in their area.

The official authority for dental health surveys is provided by The NHS Bodies and Local Authorities (Partnership Arrangements, Care Trusts, Public Health and Local Healthwatch) Regulations 2012³. This official authority means that the lawful basis for processing children's personal data for this purpose is considered to be provided by:

- GDPR Article 6(1)(c) processing is necessary for compliance with a legal obligation
- GDPR Article 6(1)(e) processing is necessary for the performance of a task carried out in the public interest or in the exercise of official authority
- GDPR Article 9(2)(h) processing is necessary for medical diagnosis, the provision of health or social care or treatment or the management of health or social care systems

Informing parents

Guidance on the management of dental surveys among 5-year-old children in primary schools is published by PHE via a national protocol.

³ http://www.legislation.gov.uk/uksi/2012/3094/contents/made

Dental surveys involve a physical examination so the guidance states that the written agreement of parents or persons with parental responsibility must be obtained for their children to be included in a survey.

<u>No change</u> is required to the way in which this written agreement is obtained. Primary schools should continue to use the template information letter and agreement form provided by PHE. Only children for whom parental agreement has been received should be included in a survey.

5. Responsibilities

5.1 Overall and commissioning

The overall responsibility for planning this survey and quality assuring the resulting products lies with the national teams within PHE.

The study sponsor is Dr Sandra White for PHE who has the responsibility of initiating and managing the project, ensuring that the design of the study meets appropriate standards and that arrangements are in place to ensure appropriate conduct and reporting.

Responsibility for ensuring co-ordination and facilitation of the application of quality standards lies with the local PHE DECs.

The commissioning of the surveys will be the responsibility of the local authorities, often in partnership with NHS England dental commissioning teams and supported by local PHE CsDPH.

The local planning and organisation of the survey will be carried out by commissioned fieldwork teams, typically from Community Dental Services (CDS).

Responsibility for delivery of the fieldwork to agreed national standards lies with the commissioned fieldwork teams.

5.2 Personnel

Fieldwork for the survey will be carried out by services commissioned by the local authority, sometimes in partnership with NHS England. The dental examinations will be carried out by registered dental clinicians who will be trained and calibrated to national standards by the regional standard examiners/trainers, using the approved BASCD training pack, to ensure that they are familiar with the examination method and criteria. Examiners must be calibrated annually following BASCD guidance on the statistical

aspects of training and calibration of examiners for surveys of child dental health.⁷ Examiners who do not conform to the accepted diagnostic standards will need to be retrained and recalibrated, or replaced.

Where a therapist or hygienist will be carrying out examinations, the Lead Investigator, Sandra White (Sandra.white@phe.gov.uk), should be notified to ensure correct procedures are implemented.

If a therapist or hygienist is undertaking the examinations, or if there is no intention to provide information about a child's clinical status to parents, then the consent letter (Appendix L) should be modified to reflect this. The DEC can provide advice and support.

It is good practice for two support workers to accompany the examining dental clinician. One worker is required to record the codes that the examiner provides during the examination and the other will help support the process by liaising with staff, fetching the children, assisting with examination and encouraging co-operation.

Disclosure and Barring Service certificates may be requested by schools. All members of the fieldwork teams will need to have up-to-date versions of these to hand in such cases.

Fieldwork personnel should have up-to-date training in data protection, safeguarding and other, relevant, information governance issues.

6. General conduct of the survey

An overview of the survey is shown in plan form in Appendix F.

6.1 The planning and organisation of the survey will be carried out by commissioned fieldwork teams (typically from the CDS) who will liaise with local authorities, head teachers and governing bodies of the schools. Reference to the Statutory Instrument 2012 No 3094 (Appendix A) [and the letter from the director of dental public health (Appendix B)] should be made if difficulties are encountered. A letter of support from the local director of public health and/or the director of education can be helpful and local consultants in dental public health can facilitate this.

Fieldwork teams will contact the local authority education department to obtain lists of all state-funded primary schools within the area that educate 5-year-olds, including community schools, academies, foundation schools and free schools. [See Appendix Q for guidance if a parallel survey of special support schools is being planned.]

6.2 Explicit consent for undertaking dental examination of children in an epidemiological survey is required following the guidance by the Department of Health (Appendix D).

It is advised that a minimum of 300 children be randomly selected and consent sought from all if a minimum sample of 250 examined is the target. All consented children should then be examined even though this may mean a sample of fewer than 250 in some cases. It is recognised that as the proportion of explicit, positive consenters reduces, the representativeness of the sample also reduces.

6.3 Following random sampling, the headteachers of the selected schools will be contacted. The aims and objectives of the survey will be explained and the cooperation of the headteachers sought. Dates for examination will be set at a mutually convenient time and date with relevant staff members at each school.

A summarised explanation (Appendix C) is provided which may be used as a letter or an email to give schools more detail about the purpose and nature of the survey. It also shows that the request for co-operation comes from a formal, legitimate source.

- **6.4** Class lists of <u>all</u> age-eligible children to be included in the survey will be obtained prior to the examination. These lists should include the following information: name, date of birth, residential postcode and ethnicity.
- **6.5** Using class lists, children who will be age-eligible on the planned day of examination will be identified (see Appendix K) and sampling of the appropriate intensity carried out (see section 4.2). A list of these sampled children, along with their home postcodes will be formed into a table.

6.6 Seeking consent

The procedure for obtaining explicit, positive consent must involve:

giving parents of sampled children an invitation letter which gives clear
information explaining the nature and purpose of dental surveys and how the
resulting data will be used in broad terms and simple language (Appendix L or
Li). This should include the URL to a short film which shows parents what
happens on examination day and explains why it is important that they support
the survey by returning their child's consent form. URL Link:
https://youtu.be/BzrjK8HRpD8

- provision of a form which reports parental consent or refusal for the survey, indicates that parents have read and understood the information letter and includes a signature and a date of this (Appendix L)
- distribution of a second letter with consent form, ideally on differently coloured paper, to those who do not respond to the first
- acceptance of, and respect for, the decision of a parent or a child to decline an examination

In a few instances arrangements exist whereby core consent agreement for all health surveillance is provided for the whole of school life. Where this includes dental examination or checks, this can be regarded as sufficient consent. In such cases, the parents of consented children should only be sent a letter informing them of the nature and purpose of the forthcoming survey (see Appendix Lii).

In an increasing number of schools, parents are asked to provide consent for a range of activities for the forthcoming year or term. It is acceptable for consent for this survey to be included in this block-consent session if an invitation letter is provided. An additional appendix (Liii) provides suggested wording that can be included in the school block-consent system.

6.6.1 It is very important that all efforts are made to maximise the proportion of consent forms that are returned from parents. Please see Appendix N which gives details of a range of approaches that fieldwork teams and local authority partners can take.

Various strategies may be necessary to maximise the number of consent forms returned. These include:

- identifying schools where consent return is known to be poor and providing additional support
- recruiting a named person at a school who can speak with parents and follow up when forms are not forthcoming. This might be the school nurse, family liaison worker, pastoral-care worker, classroom assistant or parent volunteer
- providing completed class lists that show which children have been sent consent letters and a column for schools to record which ones have returned them (Appendix M).
- giving parents prior warning of the survey and seeking their support via posters, an insertion in the newsletter, postcards or attendance at parents' evening.

London team colleagues have produced a short film for parents and schools to view. It can be accessed via this link: https://youtu.be/BzrjK8HRpD8 which can be added to information sheets.

- posting letters and consents to home addresses with stamped, addressed envelopes for return
- handing letters and consent forms directly to parents at pick up time

Coercion to provide positive consent should not be used and would make the process illegal.

The support of the PHE director of dental public health will be shown in a letter to directors of public health (Appendix B). This can be used to seek the support of headteachers and expedite co-operation with schools.

6.6.2 Fieldwork teams must keep a record of the number of all children approached, the numbers with parental consent, parental refusal and no consent (Appendix P), so that the form in Appendix R can be completed and submitted along with data files.

If a therapist or hygienist is undertaking the examinations, or if there is no intention to provide information about a child's clinical status to parents, then the consent letter (Appendix L or Li) should be modified to reflect this.

6.6.3 All consented children should be examined even though this may mean a sample of fewer than 250 in some cases. It is recognised that, as the proportion of explicit, positive consenters reduces, the representativeness of the sample also reduces.

Neither schools nor children should be substituted to compensate for children who do not return explicit, positive consent letters. This would result in a sample that may be larger but would be biased. Effort should be directed towards encouraging and supporting high proportions of parents to return the consent forms.

6.7 Working with clinical research networks to increase responses from parents

Clinical research networks (CRNs) exist all across the country with the purpose of increasing uptake with studies. Many, but possibly not all, may be able to offer support, via their team of Research Nurses and Practitioners, to help increase consent returns where these are particularly low. Fieldwork teams should contact the CRN that covers their area and seek help, if necessary, with particular schools where parental response is found to be low. Working in partnership is essential here, and good communication

with such schools and CRNs who may be visiting them will be required. Lists of contact details will be provided by PHE to DECs and regional trainers for distribution.

- 6.8 It is good practice to double check the examination sheet to identify clearly those children for whom consent <u>has</u> been provided. Children whose parents have not returned a consent form or those who have ticked the box on the form showing that they do not want their child included must not be examined.
- 6.9 It is good practice to inform parents/guardians if a clinical condition requiring closer investigation is seen during examination, for example, sepsis or caries in permanent teeth. If detailed feedback is provided for parents it should be couched in terms that respect any existing patient-clinician relationships. If there is no intention to provide this information, the consent letter (Appendix L or Li) should be modified to reflect this.

Box 6.9 It is permissible to sample 5-year-old children from Year 1 children only, in surveys which are fully completed by the last day before the February 2019 half-term holiday. This should result in a sample of children with an average age of 5.5 years. In these circumstances care should be applied when proposing the sampling method for approval by the DEC.

7. Fieldwork

Examinations will take place in the schools, starting immediately after training and calibration of examiners and must be completed by the end of June 2019. This gives sufficient time for checking and cleaning of data, summing of numbers of children identified, those consented and not consented, numbers examined and reporting of these.

Equipment, instruments and materials

To ensure standardisation, no mobile surgeries or equivalent should be used, neither should loupes be worn by the examiner.

The dental examinations will take place in school in a location identified as being suitable for that purpose and convenient for the smooth running of both the survey and the school.

7.1 A table with a mat or suitable <u>fully reclining</u> chair will be used for examination, with the examiner seated behind the child, not the side. If a reclining chair is used, an

assessment should be made of the safety of it for both the examiner and the volunteer. Some chairs can tip backwards as smaller children move upwards in them if there is no support underneath.

- 7.2 An inspection light yielding approximately 4,000 lux at one metre will be used for illumination. (A Daray X100 HD (goose neck) lamp with <u>Halogen bulb</u> or a Brandon Medical MT6008 are suitable if a replacement is needed. <u>Do not</u> use a lamp with an LED bulb). If using the Daray Versatile, it should be set to the brighter of the two settings. A spare halogen bulb will be carried in case of failure. Daray lamps must be firmly secured to a rigid surface before use and the attachment mechanism correctly orientated to ensure it cannot topple over (see Appendix H). See Appendix I for supplier contact details.
- 7.3 The instruments required for the caries examination will include No.4 plain mouth mirrors, ball ended CPITN probes or blunt or ball ended probes (0.5mm). Mirror heads will be replaced when they become scratched or otherwise damaged.

The attachment of the mirror head to the stem and the stem to the handle should be checked for security.

- 7.4 Local policies and arrangements will be applied to maintain infection control and avoidance of allergic reactions to latex and glove powder. A fresh set of autoclaved instruments and a new pair of examination gloves will be used for each volunteer.
- **7.5** Cotton wool rolls, cotton buds, or pledgets of cotton wool will be used to clear teeth of debris and moisture.
- **7.6** Suitable shaded spectacles will be used to protect the volunteer's eyes from the light and accidental contact.
- 7.7 Data may be entered either onto paper record sheets (Appendix O) or directly onto computer, with safeguards for both methods (see 8.3 and 8.4).

8. Collection of data – general information

8.1 Training and calibration

Trained and calibrated dental clinicians, assisted by appropriately trained assistants, will undertake the collection and recording of non-clinical and clinical data. Evidence of intra-examiner reproducibility is desirable for local use – brief guidance is given in Pine et al.⁷

8.2 Computer software

8.2.1 Clinical and non-clinical survey data

Data should be collected using the Access data collection tool with a specific format for this survey. This can be downloaded from www.nwph.net/dentalhealth/ [5yr 2019 Data Collection.accdb].

The format contains several free fields for local use at the end. If these are insufficient for local information requirements it is requested that additional fields are added to the end of the national format.

8.3 Confidentiality

Fieldwork teams will ensure that all data is handled with full regard to confidentiality and the current data protection legislation. Access to all data files will be controlled and protected by passwords.

Fieldwork teams will only retain anonymous processed data files for purposes of further analysis. As personal data processed for purposes of research and statistics falls within the scope of the General Data Protection Regulations (but may be exempt from subject access) each provider team will register their data collection according to local procedures.

8.4 Security

Where data is recorded directly onto computers, a back-up copy will be made every day and stored separately from the main database.

If data is collected onto paper sheets in the field, transfer onto computer will occur with the minimum of delay. It is good practice for data to be entered on the same day as examination takes place. Paper copies will be kept securely and distant from the electronic database when inputting is not occurring. These should be retained until the national results have been published and then destroyed according to local protocols.

8.5 File management

Files should be labelled to indicate the population group to which they refer. It is insufficient to simply label files with the age group and year of survey. The name of the local authority is required, according to the guidance.

Data handling guidance instructions on the checking, cleaning and labelling of data files will be available from: www.nwph.net/dentalhealth/

8.6 File transfer

Data files will only be transferred on disk or stick by hand delivery from the fieldwork team to the DEC or by sending as an email attachment from an nhs.net address to the DEC's nhs.net address.

9. Collection of non-clinical data

9.1 Organisational boundary coding

The clinical data collection sheet for each child examined requires entry of the name of the lower-tier or unitary local authority within which the school is sited. This is defined by the geographical position of the school within local authority boundaries. This should be clear, as the local authority will have provided lists of the schools they cover. A table of names for lower-tier local authority is provided in Appendix J.

9.2 Examiner

A name or code must be used to identify the examiner.

9.3 Examination date

The date of the examination will be recorded.

9.4 School name and postcode

The school name and postcode will be entered. Care must be taken to record each school with a single method of spelling and punctuation to avoid erroneously creating schools that the computer programme recognises as distinct. For example, a single school recorded as St Mary's in 5 records and St. Marys in 10 others will appear to be two schools when the central computer checks entries.

9.5 Child identity number

A unique identity number must be entered for each child, which consists of a prefix from the lower-tier local authority code and a suffix, which numbers participants from class lists. The list of lower-tier local authority codes is given the fourth column in Appendix I

For example, the third child to be sampled in Aylesbury Vale would have the following ID number:

Lower-tier local authority code						Numb	er of sar	mpled	child			
Е	0	7	0	0	0	0	0	4	0	0	0	3

The 250th child to be sampled in Aylesbury Vale would have the following ID number:

Lower-tier local authority code					Numbe	er of sar	npled	child				
Е	0	7	0	0	0	0	0	4	0	2	5	0

The use of identity numbers instead of names improves anonymity of the data and should reduce the chance of duplicate data entries.

9.6 Date of birth

Full dates of birth are required to enable sampling from class lists, but use of just the month and year of birth increases anonymity for purposes of recording on the clinical data collection sheet. So all children will be recorded onto these and onto the computer data collection system as being born on the 15th of the month. The Access data collection system will automatically indicate when a child is <u>possibly</u> too old or too young for inclusion. In these cases, a double check should be run on the actual date of birth to ensure that they are in fact 5 years old on the day of examination.

Age eligible children will have dates of birth that fall within the widest range of dates of birth September 2012 to June 2014 (see Appendix K, which also helps to identify the narrower ranges for examination dates in each month).

9.7 Home address postcode

Home postcodes will be recorded for all children for whom parental consent is provided. This should be sought from the school or, in the rare instances when this is refused, lists from child health databases can be requested.

Note that computer programmes can only read postcodes if they are entered in the correct format (A = alphabetic N = numeric): Formats example:

AN NAA	M6 5CQ
ANN NAA	M25 7GH
AAN NAA	BB3 4RL
AANN NAA	SK15 8PY

Postcodes should be entered with the first part (outward code) in the first box and the second part (inward code) in the second box, no spaces, in the Access data collection programme.

The most common data entry faults are the substitution of the letters I and O for the numbers 1 and 0.

9.8 Sample group codes

Children examined as part of the minimum standard sample should be coded as 0 – Main sample.

To facilitate the identification of samples that are taken in addition to the minimum requirement, separate coding is required to assist in the calculation of valid, local population level estimates. For example, if an additional sample is required for an area of particular concern, it is important that additional children sampled for this purpose are identifiable. This allows for deeper local analysis. It is therefore necessary to code these children in order that they can be identified and included or excluded from analyses accordingly.

All 'additional' samples, if used, should be defined locally and descriptions communicated to DECs.

The coding to assist with identification of sample types is as follows:

- 0 Main sample
- Additional sample A
- 2 Additional sample B
- 3 Additional sample C
- 4 Additional sample D
- 5 Special support school

[See Appendix Q for guidance if a parallel survey of special support schools is being planned.]

9.9 Examination status

The type of examination will be recorded as follows:

- 0 Examined
- 1 Repeat examination for intra-examiner reliability
- 2 Training examination
- 3 Child absent
- 4 Child refused examination

9.10 Variable for ethnic code

Volunteer children will be coded for ethnic origin to ensure the requirements of the Health and Social Care Act, 2012. This act "...introduced the first specific legal duties on health inequalities, including duties on the Secretary of State for Health. All staff undertaking NHS and public health functions on behalf of the Secretary of State are responsible for ensuring compliance with these duties and this guidance is designed to help you do so." This would include a requirement to collect ethnicity data to be able to report any inequalities measured in dental health.

Reducing Health Inequalities and the Equality Act 2010

phenet.phe.gov.uk/Our-Organisation/Directorates/Health-and-Wellbeing/Documents/Reducing%20health%20inequalities%20and%20equality%20act%2027%20Marc h.pdf

The best method is to use the ethnicity data schools collect from parents for the purposes of completing the school census. The coding method should not vary, as there is now a standard method of categorisation and coding for Education Skills and Children's Services (ESCS). The ethnicity code set reflects categories used in the 2001 national population census, with additional categories. These are suitable for alignment into the 2011 Census groupings, which are:

Higher ethnicity code	Higher ethnicity description	Lower ethnicity code	Lower ethnicity description
		1	British
		2	Irish
Α	White	3 Gypsy or Irish travelle	Gypsy or Irish traveller
		4	Roma
		5	Any other white background

		6	Eastern European
	Manada	21	White and black Caribbean
В		22	White and black African
Ь	Mixed	23	White Asian
		24	Any other mixed background
		41	Indian
		42	Pakistani
С	Asian or Asian British	43	Bangladeshi
	Dittisti	44	Any other Asian background
	Black or black British	61	Black Caribbean
D		62	Black African
		63	Any other black background
E	Other otheric group	81	Chinese
	Other ethnic group	86	Any other ethnic group
F	Other ethnic group – locally defined	1	Ethnic group not provided
G	Other ethnic group – locally defined	I	Ethnic group not provided
Н	Other ethnic group – locally defined	I	Ethnic group not provided
I	Information on ethnic group not provided	I	Ethnic group not provided

Children can only be classified at a lower ethnicity descriptor from the list given for their higher level descriptor. For example, A – White must have a lower code 1-6 only. If you use lower code 23, then the higher code must be B – Mixed.

The penultimate three groups may be defined for local use and should allow for particular additional ethnic groups not listed in the table above.

Further guidance and descriptions of ethnic groupings can be found from www.gov.uk/guidance/school-census

10. Collection of clinical data

Subjects will be examined lying down on a table with a mat or in a suitable chair that reclines to fully supine. The examiner will be seated behind the subject. The examination will be visual, without loupes, aided by mouth mirrors and the standardised light source only as described in 8.2.

The teeth will not be brushed, but may be rinsed prior to the dental examination. Where visibility is obscured, debris or moisture should be removed gently from individual sites with gauze, cotton wool rolls or cotton wool buds. Compressed air should not be used, in the interests of comparability and cross-infection.

Probes must only be used for cleaning debris from the tooth surfaces to enable satisfactory visual examination and for defining fissure sealants as indicated below (10.7). Radiographic or fibre-optic transillumination examination will not be undertaken.

Loupes will not be worn as these would affect standardisation of the examination process and, therefore, the comparability of the data.

[See Appendix Q for guidance if a parallel survey of special support schools is being planned.]

10.1 Oral cleanliness: assessment of plaque

It is of interest for local surveys to include a variable about oral cleanliness because this provides a proxy for tooth-brushing activity and likely exposure to fluoride toothpaste. A simple measure based on a modification of the Silness and Low Index⁹ will be used. A probe is not used for this part of the examination, which involves visual examination only of upper canine to upper canine. No disclosing should be done. Only easily visible plaque should be considered and recent debris (such as small pieces of food found in an otherwise clean mouth immediately after a school lunchtime or break) should be ignored.

The coding to be used is:

- 0 Teeth appear clean
- 1 Little plaque visible
- 2 Substantial amount of plague visible
- 9 Assessment cannot be made for upper anterior sextant

10.2 Dentition status

Teeth and surfaces will be examined in a standard order. Either the conventional nomenclature or the FDI 2 digit tooth numbering system may be employed. The objective is

for the examiner to record the present status of the teeth in terms of disease and treatment history.

The condition of each tooth surface will be recorded using the BASCD standardised criteria (BASCD) Diagnostic Criteria for Caries Prevalence Surveys.⁵ The application of these criteria will be taught using the BASCD teaching pack (available from www.nwph.net/dentalhealth/)

Data will be recorded by tooth surface. The boundary between mesial/distal surface and the adjacent lingual/buccal surface is demarcated by a line running across the point of maximum curvature.

Only the primary teeth will be recorded for this survey of 5-year-old children.

10.3 Conventions

The following conventions will apply:

- a tooth is deemed to have erupted when any part of it is visible in the mouth.
 Unerupted surfaces of an erupted tooth will be regarded as sound
- the presence of supernumerary teeth will not be recorded. If a tooth and a supernumerary exactly resemble one another, the distal of the two will be regarded as the supernumerary
- MISSING PRIMARY INCISORS ARE ASSUMED EXFOLIATED AND ASSIGNED TOOTH CODE 8
- caries takes precedence over non-carious defects, for example hypoplasia
- retained roots following extraction or gross breakdown should be recorded as code 3
- discoloured, non-vital incisors, without caries or fractures should be scored T for trauma on all surfaces
- surfaces which are obscured, for example banded teeth, should be assumed to be sound and coded '-' on paper charts

10.4 Teeth present

Before coding the status of individual surfaces, it may be useful to identify which teeth are present and which are absent. A staged examination is recommended as follows:

- a) the teeth present or absent are described as such: mirror only
- b) tooth surface examination: mirror + cotton wool (for drying)

10.5 Absent teeth

Tooth code 6 – extracted due to caries

Surfaces are regarded as missing if the tooth of which they were a part, has been extracted because it was carious. Surfaces which are absent for any other reason, are not included in this category.

If there has been an extraction and root remains have been left in place, code 3 should be used.

All missing primary canines and primary molars will be considered to have been extracted (code 6) unless there is unquestionable evidence that a tooth has been extracted or lost for other reasons.

Missing primary incisors **will not** be counted and should be coded as code 8 – unerupted or missing other.

Tooth code 8 – unerupted or missing other

This code will be used where there are missing primary incisors (see section 10.3 c and 10.5 above).

10.6 Obscured surfaces

All obscured surfaces are assumed sound (surface code '-' sound) unless there is evidence of disease experience on the remaining exposed part of the tooth, in which case the tooth should be coded according to its classification for those exposed surfaces.

10.7 Caries diagnostic criteria and codes

The diagnosis of the condition of tooth surfaces will be visual and the diagnostic criteria and codes will be strictly adhered to. Unless the criteria are fulfilled, caries will not be recorded as present. A single digit code, the descriptor code, will be used to describe the state of each surface. These codes, which are mutually exclusive, are as follows:

Surface code – sound

Criteria: a surface is recorded as 'sound' using a dashed mark ' – ' if it shows no evidence of treated or untreated clinical caries at the 'caries into dentine' threshold. The early stages of caries, as well as other similar conditions, are excluded. Surfaces with the following defects, in the absence of other positive criteria, should be coded as present and 'sound':

- white or chalky spots
- discoloured or rough spots
- stained pits or fissures in the enamel that are not associated with a carious lesion into dentine
- dark, shiny, hard, pitted areas of enamel showing signs of moderate-to-severe fluorosis

All questionable lesions should be coded as 'sound'.

Surface code 1 – arrested dentinal decay

Criteria: surfaces will fall into this category if there is arrested caries into dentine. This code should only be used for arrested dentinal decay.

Surface code 2 – caries into dentine

Criteria: surfaces are regarded as decayed if, after visual inspection, there is a carious lesion into dentine. On incisors where the lesion starts mesially or distally, buccal/lingual surfaces will normally be involved.

Surface code 3 – decay with pulpal involvement

Criteria: surfaces are regarded as falling into this category if there is a carious lesion that involves the pulp, whether or not there is a filling in the surface. Retained roots following extraction or gross breakdown should also be recorded as code 3.

Surface code 4 – filled and decayed

Criteria: a surface that has a filling and a carious lesion fulfilling the criteria for code 2 (whether or not the lesion[s] are in physical association with the restoration[s]) will fall into this category unless the lesion is so extensive as to be classified as 'decay with pulpal involvement', in which case the filling would be ignored and the surface classified code 3.

Surface code 5 – filled with no decay

Criteria: surfaces which contain a satisfactory permanent restoration of any material will be coded under this category (with the exception of obvious sealant restorations which are coded separately as code N).

Surface code R – filled, needs replacing (not carious)

Criteria: a filled surface is regarded as falling into this category if the restoration is chipped or cracked and needs replacing but there is no evidence of caries into dentine present on the same surface.

Lesions or cavities containing a temporary dressing, or cavities from which a restoration has been lost will be regarded as 'filled, needs replacing' unless there is also evidence of caries into dentine, in which case they will be coded in the appropriate category of 'decayed'.

Note: the number of teeth/surfaces scored R should be separately identified. However, if categories are to be combined later, code R surfaces are to be considered as part of the 'filled' component as no new caries is evident.

Surface code C - crown

Criteria: this code is used for all surfaces which have been permanently crowned. This is irrespective of the materials employed or of the reasons leading to the placement of the crown. Note that code C also applies to pre-formed and stainless steel crowns.

Surface code T – trauma

Criteria: a surface will be recorded as traumatised if, in the opinion of the examiner, it has been subject to trauma and as a result is fractured so as to expose dentine, or is discoloured, or has a temporary or permanent restoration (excluding a crown). Minor trauma, affecting enamel only, will be ignored.

Where a tooth is missing through trauma, all surfaces should be coded T.

Any surface exhibiting caries experience, as defined by the caries criteria, will be recorded with the appropriate caries experience code (code 1-5), irrespective of the presence of traumatic damage.

10.8 Sealed surfaces

The ball-ended probe should be used to assist in the detection of sealants. Care should be taken to differentiate sealed surfaces from those restored with tooth coloured materials used in prepared cavities which have defined margins and no evidence of fissure sealant. The latter are regarded as fillings and are allocated the appropriate code, that is 4, 5 or R. Sealant codes should only be used if the surface contains evidence of sealant (including cases with a partial loss of sealant), is otherwise sound and does not contain an amalgam or conventional tooth-coloured filling.

Surface code \$ – sealed surface, type unknown

Criteria: all occlusal, buccal and lingual surfaces containing some type of fissure sealant but where no evidence of a defined cavity margin can be seen (note: this category will inevitably include both preventive and therapeutic sealants).

Where a clear sealant is in place and there appears to be a lesion showing through the material, the surface should still be coded code \$ – sealed surface, type unknown.

Surface code N – obvious sealant restorations

Criteria: all occlusal, buccal and lingual surfaces containing a tooth coloured restoration where there is evidence of a defined cavity margin and a sealed unrestored fissure. If doubt exists as to whether a preventive sealant or a sealant restoration is present, the surface should be regarded as being preventively sealed - code \$.

When doubt exists about the classification of any condition, the lower category should always be recorded.

10.9 Abscess/sepsis

All children should be examined for the presence or absence of sepsis. Following examination of the mouth for caries, if, in the opinion of the trained examiner, the presence of an abscess or sinus has been noted – record code 1 in the appropriate section on the form. If no abscess or sinus present – code 0.

All sepsis must be recorded regardless of cause. No attempt should be made to identify the cause of the infection.

10.10 Optional spare variables for assessment of treatment need or other local requirement

Spare variables have been provided, as usual, to allow collection of further data which may be analysed locally, and this should accommodate descriptors of ward, locality or other unit. If these 2 are insufficient for local needs, the national format can be amended to add in additional variables at the end. The new format should be renamed to distinguish it from the standard format.

11. Reporting of data

Data should be entered into a secure computer with the Access format **for the 2018** to **2019** survey as soon as possible after visiting the school. Data should <u>not</u> be left to be entered as a batch when all fieldwork is completed.

Prior to sending on completed data files, each fieldwork team is responsible for checking their data for inaccuracies. Step-by-step guidance to the whole data-handling process will be provided. This will be available from the usual site: www.nwph.net/dentalhealth/

The main areas for error occur with incorrect dates of birth and/or ages, duplicate entries for children or schools and entry of clinical data for children coded as being absent.

Once data has been checked and errors corrected, files should be correctly labelled according to the guidance and sent on to the relevant DEC to upload. Separate files should be formed for each local authority, labelled to indicate the age group and local authority to which they refer. Files can be passed by hand on password-protected memory sticks directly to the DEC, or they can be sent as email attachments from an nhs.net address to an nhs.net address.

The following will be reported for each lower-tier local authority using Appendix R:

- 11.1 Start and finish dates of the period of examinations (dd/mm/yyyy to dd/mm/yyyy)
- 11.2 Total number of schools providing education to 5-year olds
- 11.3 Total number of 5-year-old children attending listed schools
- 11.4 Number of schools visited providing education for 5-year olds
- 11.5 Number of 5-year-old children from whom consent was initially sought
- 11.6 Number of 5-year-old children with parental consent, parental consent refused and consent form not returned
- 11.7 Number of 5-year-old consented children examined, absent and refused examination

Data will be submitted as cleaned Excel survey files exported from the Access data collection database and summary reports submitted as completed Excel documents.

All returns should be made to DECs as soon as possible after completion of the survey and no later than 31 July 2019 and should include:

 the completed appendix R summary worksheet for each upper-tier local authority including information for each lower-tier local authority within it the Excel survey file for each lower-tier local authority labelled to indicate which local authority it refers to

DECs will upload the data files, received from fieldwork teams, into the shared DEC network folder relevant for their area.

The national report and local authority tailored reports will be provided by the PHE DPH epidemiology team and the Risk Factors Intelligence Team of the Health Intelligence directorate. Responsibility for governance of the data lies with this team.

Cleaned and verified copies of the raw, anonymised data will be available to DECs as soon as practicable after the publication of the main report. This will enable DECs and colleagues working in PHE centres to make maximum use of their data if further analysis is required for local use.

Local authority personnel can apply to become a super-user and access the raw, anonymised data for specific purposes via this process:

- 1. Local authority requestor to send an email to DentalPHIntelligence@phe.gov.uk providing the following information:
 - Name of individual to be allocated as 'super user'
 - Local authority
 - Contact details
- 2. The nominated 'Super User' will be contacted by a member of the DPHEP who will send a data-sharing agreement for signing
- 3. Once the signed agreement has been received the super user will be sent their (anonymised) data along with a set of analysis guidance notes

Other data requests

Any data requests that are for national data, or complex queries, should be emailed to DentalPHIntelligence@phe.gov.uk. The request will be considered by Risk Factors Intelligence (Health Intelligence) and the Dental Public Health Epidemiology Team and, if feasible, will either be sent to the appropriate DEC or Super User for completion or conducted on a 'once for all' basis.

12. References

- Department of Health (2010). Equity and excellence: Liberating the NHS. London, The Stationery Office. Accessed in June 2016 from: www.gov.uk/government/uploads/system/uploads/attachment_data/file/213823/dh_117794.pdf
- The NHS Bodies and Local Authorities (Partnership Arrangements, Care Trusts, Public Health and Local Healthwatch) Regulations 2012 (SI No. 2012/3094). Regulation 17 Statutory Instrument 2012 No 3094.
- 3. National Health Service, England Social Care Fund, England Public Health, England. The NHS Bodies and Local Authorities (Partnership Arrangements, Care Trusts, Public Health and Local Health watch) Regulations 2012. Accessed in June 2018 from: http://origin-www.legislation.gov.uk/uksi/2012/3094/part/4/made
- 4. Public Health England (2014). Local Authorities improving oral health for children and young people: An evidence-informed toolkit for local authorities. www.gov.uk/government/uploads/system/uploads/attachment_data/file/321503/CBOHMaindoc umentJUNE2014.pdf
- 5. Pitts, N.B., Evans, D.J., Pine, C.M. (1997): British Association for the Study of Community Dentistry (BASCD) diagnostic criteria for caries prevalence surveys 1996/97. Community Dental Health 14: (Supplement 1), 6-9.
- 6. Pine, C.M., Pitts, N.B., Nugent, Z.J. (1997a): British Association for the Study of Community Dentistry (BASCD) guidance on sampling for surveys of child dental health. A BASCD coordinated dental epidemiology programme quality standard. Community Dental Health 14: (Supplement 1), 10-17.
- 7. Pine, C.M., Pitts, N.B., Nugent, Z.J. (1997b): British Association for the Study of Community Dentistry (BASCD) guidance on the statistical aspects of training and calibration of examiners for surveys of child dental health. A BASCD co-ordinated dental epidemiology programme quality standard. Community Dental Health 14, (Supplement 1), 18-29.
- 8. The NHS Bodies and Local Authorities (Partnership Arrangements, Care Trusts, Public Health and Local Healthwatch) Regulations 2012.
- 9. Silness, J. and Loe, H. (1964). Periodontal disease in pregnancy. II Correlation between oral hygiene and periodontal condition. Acta Odontologica Scandinavica 22: 121–135.

13. Table of appendices

		Page No.
A#	Statutory Instrument 2012, No. 3094	33
B#	Letter of support from programme lead for dental public health, Public Health England, to directors of public health	36
C*	Information about the purpose and nature of the survey	38
D	Requirement for explicit, positive consent	39
E#	PHE statement letter about GDPR and health activity in schools	40
F	Stages to undertake the survey	45
G	Operational timetable	46
н	Safe use of Daray lights for dental epidemiology fieldwork	47
1	Sources of information	49
J	List of codes for local authorities	50
K	Guide for date-of-birth bands for survey of 5-year olds, 2013 to 2014	58
L*, Li*,	Invitation letter for parents, consent form and Q and A for single consent, pictorially enhanced version of parent information letter	59, 63
Lii*Liii*	Details for whole-of-school-life and annual consent processes	67, 68
M*	Tracking list for schools to record which children have returned consent forms	69
N	Maximising consent returns	70
O*	Data collection sheet	74
P*	Examination day sheet in Microsoft Word and for hard copy	75
Q	Selected sections taken from the national protocol for the 2013 to 2014 'Oral health survey of 5 and 12 year old children attending special support schools'	76
R [~] Ri [~]	Summary information sheets to be uploaded with data files – illustration of Excel example	81

[#] Documents will be available in pdf format from www.nwph.net/dentalhealth/

^{*} Documents will be available in Word format from www.nwph.net/dentalhealth/

[~] Document will be available in Excel format from www.nwph.net/dentalhealth/

Appendix A. Statutory Instrument 2012, No. 3094 - extract

STATUTORY INSTRUMENTS

2012 No. 3094

NATIONAL HEALTH SERVICE, ENGLAND SOCIAL CARE FUND, ENGLAND PUBLIC HEALTH, ENGLAND

The NHS Bodies and Local Authorities (Partnership Arrangements, Care Trusts, Public Health and Local Healthwatch) Regulations 2012

Made - - - - 12th December 2012 Laid before Parliament 17th December 2012 Coming into force in accordance with regulation 1(2)

Extract from pages 8, 9, 26 and 27

PART 4

DENTAL PUBLIC HEALTH FUNCTIONS OF LOCAL AUTHORITIES

Interpretation

16. In this Part—

"oral health promotion programme" means a health promotion and disease prevention programme the underlying purpose of which is to educate and support members of the public about ways in which they may improve their oral health:

"oral health survey" means a survey to establish the prevalence and incidence of disease or abnormality of the oral cavity;

"water fluoridation programme" means fluoridation arrangements made under section 87(1) (fluoridation of water supplies at request of relevant authorities) of the Water Industry Act $1991(\mathbf{g})^4$.

Exercise of functions of local authorities

17.—

(1) Each local authority (\mathbf{h})⁵ shall have the following functions in relation to dental public health in England.

^{4 (}g) 1991 c.56. Section 87(1) is substituted by section 58(1) and (2) of the Water Act 2003 (c.37).

^{5 (}h) See section 2B(5) of the 2006 Act for the definition of "local authority", which is also applied to section 111 by virtue of

Oral health survey of 5-year-old children, 2018-19. National protocol.

- (2) A local authority shall provide, or shall make arrangements to secure the provision of, the following within its
 - (a) to the extent that the authority considers appropriate for improving the health of the people in its area, oral health promotion programmes;
 - (b) oral health surveys to facilitate—
 - (i) the assessment and monitoring of oral health needs,
 - (ii) the planning and evaluation of oral health promotion programmes,
 - (iii) the planning and evaluation of the arrangements for provision of dental services as part of the health service, and
 - (iv) where there are water fluoridation programmes affecting the authority's area, the monitoring and reporting of the effect of water fluoridation programmes.
- (3) The local authority shall participate in any oral health survey conducted or commissioned by the Secretary of State under paragraph 13(1) of Schedule 1 to the 2006 Act (powers in relation to research etc)(\mathbf{a})⁶ so far as that survey is conducted within the authority's area.

Revocations and transitional arrangements

18.—

- (1) The Functions of Primary Care Trusts (Dental Public Health) (England) Regulations 2006(**b**)⁷ ("the 2006 Regulations") are revoked.
- (2) This paragraph applies where, in the exercise of its functions under the 2006 Regulations, a Primary Care Trust-
 - (a) provided an oral health promotion programme or an oral health survey which was ongoing immediately prior to section 29 of the 2012 Act coming fully into force, or
 - (b) participated in an oral health survey required by the Department of Health which was ongoing immediately prior to section 29 of the 2012 Act coming fully into force.
- (3) Where paragraph (2) applies, each local authority whose area fell wholly or partly within the area of the Primary Care Trust shall continue to carry out the oral health promotion programme or oral health survey, to the extent that the programme or survey relates to persons in the local authority's area.

Signed by authority of the Secretary of State for Health. Anna Soubry Parliamentary Under-Secretary of State for Health,

Department of Health

12th December 2012

EXPLANATORY NOTE

(This note is not part of the Regulations)

These Regulations make provision in relation to the designation of certain NHS bodies as Care Trusts, the public health functions of local authorities and Local Healthwatch organisations.

Part 4 specifies the functions to be exercised by local authorities in relation to dental public health in England.

Oral health survey of 5-year-old children, 2018-19. National protocol.

The functions to be exercised by local authorities in relation to dental public health in England as specified in Part 4, relate to the provision of oral health promotion programmes and oral health surveys. In the case of oral health surveys, local authorities must make their own arrangements for oral health surveys and must also participate in any such surveys conducted or commissioned by the Secretary of State.

Appendix B. Letter of support from programme lead for dental public health, Public Health England, to directors of public health



Dental Public Health Wellington House 133-155 Waterloo Road London SE1 8UG T +44 (0)20 7654 8179

www.gov.uk/phe

To: Directors of Public Health for forwarding to Directors of Children's Services

17th August 2018

Dear Director of Public Health and Directors of Children's Services.

Re: Results of the 2017 national 5-year-old dental survey and notice of the 2018/19 survey

On 16th May this year the National Epidemiology Programme for England: Oral health survey of 5-year-old children 2017ⁱ was published and attracted considerable media interest. The results show a continued increase in the proportion of children with no obvious dental decay from 69% in 2008 to 77% in 2017. There was continued variation at regional and local authority level for both prevalence and severity of dental decay. The areas with higher levels of decay tended to be in the more deprived local authority areas and marked inequalities were found within local authority areas.

The survey had extremely high participation rates and many LAs took the opportunity to commission larger samples than the required minimums so that they could use the information for local planning and monitoring.

There are already excellent examples across the country of local authority-led oral health improvement interventions and integration of oral health improvement into local policy which have resulted in improved outcomes for local populations. These were reported in May https://assets.publishing.service.gov.uk/government/uploads/system/uploads/attachment_data/file/7071 https://assets.publishing.service.gov.uk/government/uploads/system/uploads/attachment_data/file/7071 https://assets.publishing.service.gov.uk/government/uploads/system/uploads/attachment_data/file/7071 https://assets.publishing.service.gov.uk/government/uploads/system/uploads/attachment_data/file/7071 https://assets.publishing.service.gov.uk/government/uploads/system/uploads/attachment_data/file/7071 https://assets.publishing.service.gov.uk/government/uploads/system/uploads/s

I would like to take this opportunity to thank local authorities, and particularly directors of public health, for their continued support.

The results are encouraging but dental decay is still a significant public health problem. Toothache can cause pain, infection, difficulties with eating, sleeping and socialising and impact on school readiness and school absence. Extraction of teeth under general anaesthetic remains one of the most common reasons for children to be admitted to hospital.

The national surveys provide benchmarking data that may be used by local authorities in joint strategic needs assessments to both plan and commission oral health improvement interventions and evaluate them. The surveys also inform national policy.

Local authorities have had responsibility for improving health and reducing inequalities, including oral health, since April 2013. Evidence informed documents to assist local authorities with improving oral health and commissioning decisions were published in 2014 by NICE^{III} and PHE.^{III} The PHE document specifically focuses on improving the oral health of children and young adults and PHE has published a return on investment modelling tool of population based oral health improvement programmes for children aged 0 – 5 years.

I would also like to take this opportunity to make you aware of this year's oral health survey of 5-yearold schoolchildren, which is taking place during the academic year 2018/19. The findings will be made widely available and shared with you and your colleagues.

This survey will use the same sampling frame as previous surveys to allow statistical comparison at local authority level. The surveys are currently the only measures we have of oral health and the national programme produces robust information, which is comparable across local authorities offering benchmarking and an overall national picture.

Participation in the surveys is required by the NHS Bodies and Local Authorities (Partnership Arrangements, Care Trusts, Public Health and Local Healthwatch) Regulations 2012: Part 4 Regulations, which specify the functions to be exercised by local authorities in relation to dental public health and oral health surveys in England. Local authorities should provide or secure the provision of oral health surveys to: assess and monitor oral health needs, plan and evaluate oral health promotion programmes, plan and evaluate arrangements for provision of dental services and monitor and report on the effect of water fluoridation programmes. In addition, local authorities should participate in any oral health survey conducted or commissioned by the Secretary of State so far as that survey is conducted within the authority's area.

In response to requests made during the consultation exercise that took place last year modifications have been made to allow for surveys of 5-year-old children attending special support schools to be undertaken in parallel with this year's survey, where local decisions are made to commission this extra sample.

PHE is asking directors of public health to support local involvement in the 2018/19 survey. PHE has dental epidemiology co-ordinators (consultants in dental public health) across England based in PHE centres who will advise during the whole process, including commissioning of these surveys.

It would be helpful if directors of public health could voice their support to directors of children's services and pass on their endorsement to head teachers of primary schools.

As PHE co-ordinates the National Dental Epidemiology Programme we are keen to hear how surveys can continue to respond to the needs of users so I would be happy to receive feedback.

Yours sincerely,

sting Z

Sandra White BDS, FDSRCS, MPH, FDS(DPH)RCS, FFPH, MBA, PCMedEd

National Lead for Dental Public Health Email: Sandra.white@phe.gov.uk

ⁱ National Epidemiology Programme for England: Oral health survey of 5-year-old children 2017. http://www.nwph.net/dentalhealth/5year%20docs.aspx

"National Institute for Health and Care Excellence. Oral health: approaches for local authorities and their partners to improve the oral health of their communities [Internet]. NICE guidelines [PH55] 2014 [cited 2016 Feb 9]. Available from: www.nice.org.uk/guidance/ph55

iii Public Health England. Local authorities improving oral health: commissioning better oral health for children and young people. An evidence-informed toolkit for local authorities [Internet]. 2014 [cited 2016 Feb 9]. Available from: www.gov.uk/government/publications/improving-oral-health-an-evidence-informed-toolkit-for-local-authorities

Appendix C. Information about the purpose and nature of the survey







Public Health England dental public health epidemiology programme

Oral health survey of 5-year-old children 2018 to 2019

Dental health surveys involving children have been carried out across the UK since 1987. The information arising from them allows NHS England area teams to plan dental services and health improvement teams to tailor programmes for groups where oral health is poor. The overall aim is to support actions to improve oral health, reduce health inequalities and improve the provision of treatment services.

Local fieldwork teams from the Community Dental Service usually carry out these surveys. As with all NHS employees the teams are covered by the Data Protection Act and the General Data Protection Regulations and take confidentiality very seriously. National and regional training is provided to ensure that high standards are kept and all teams work to the same level at all stages in the survey.

Fieldwork teams will contact randomly sampled primary schools within a local authority area. They will ask for cooperation from the school and for access to lists of all children that may be included in the survey, showing dates of birth. From these lists they will identify children who will be the correct age on the day of examination.

Explicit, written consent will then be sought via letters home to parents, which the team will provide. This should include the URL to a short film which shows parents what happens on examination day and explains why it is important that they support the survey by returning their child's consent form. URL Link: https://youtu.be/BzrjK8HRpD8 The ethnic classification and home postcode of consented children will be requested from school information.

On the day of examination the team will set up their mobile equipment at an agreed location at the school and undertake brief examinations of the consented children's teeth. These examinations take no more than a minute and, as the teams are child friendly, should cause no discomfort or distress.

The information relating to the dental examination is recorded without names, gender or complete dates of birth. All data is kept securely and datasets are securely sent to regional centres for uploading via a secure web portal to the national coordinating centre. This centre collates data from all over England and produces reports on levels of dental health for England as a whole and at a variety of local government and health organisation levels. At no point is any individual identifiable, as the data is anonymised from the examination stage and only ever reported or published as grouped data.

It is hoped that all sites contacted will be able to assist the fieldwork teams in this national survey which local authorities have a responsibility to procure by law. The teams try to keep disruption to a minimum and ensure the children involved have a positive experience with the dental team.

Appendix D. Requirement for explicit, positive consent, 2007



Consent for School Dental Inspections and Dental Epidemiological Surveys

We have had reason to consider the issue of consent for both school dental inspections and dental surveys. Guidance was issued by the former NHS Management Executive in May 1992 which implied that it is acceptable to rely on negative consent for dental surveys. We are aware that PCTs are relying on this previous guidance to support the use of negative consent. This guidance should no longer be followed.

As both of the above stated processes inevitably involve physical contact between a dentist and a child, it is necessary to obtain consent from the child (if he/she is competent to give consent) or from a person with parental responsibility for the child, in accordance with the Department's guidance on consent to treatment¹. Whilst the risk of any proceedings² being brought against a dentist or PCT in relation to a school dental inspection or epidemiological survey might be considered low, in the event that there was, a dentist may not be able to prove that consent had been obtained simply on the basis that letter had been sent out to parents and no objection had been received.

We are aware of concerns about the impact that obtaining positive consent might have on the NHS oral health epidemiology programmes within England. Where programmes are surveying older children eg.10-11 year olds it is likely that a child of this age would be competent to consent to the dental examination, provided it is explained to them what the process involves, for what purpose the information obtained will be used, and that they can refuse to take part if they wish. If the competent 10-11 year old child consents, this will be sufficient.

In relation to younger children, we have been exploring whether positive consent to dental inspections/surveys obtained from the child's parent (or relevant person with parental responsibility) when their child begins school would be sufficient proof of consent.

We consider that a dentist performing these inspections and surveys might be able to rely on such consent, as long as sufficient information is provided to the parent at the time that consent is obtained to enable their consent to be fully informed. It would be good practice to inform parents how many times the procedures would take place and in which school years, and that they may withdraw their consent at any time. It would also be good practice to write to parents to inform them when examinations/surveys are about to be carried out and reminding them that they may withdraw consent if they wish.

As this will be additional information that will need to be obtained from parents at school entry, we will need to discuss with colleagues in DfES how this might be incorporated into the school entry procedures prior to our issuing further formal guidance.

http://www.dh.gov.uk/PublicationsAndStatistics/Publications/PublicationsPolicyAndGuidance/PublicationsPolicyAndGuidanceArticle/fs/en?CONTENT_ID=4005762&chk=7ENk2Q

¹ Good practice in Consent (HSC 2001/023) http://www.dh.gov.uk/PublicationsAndStatistics/LettersAndCirculars/HealthServiceCirculars/HeaithServiceCircularsArticle/fs/en?CONTENT_ID=4003736&chk=OigZnc

² for battery/assault or negligence, or disciplinary proceedings

Appendix E. Letter from PHE regarding GDPR and health activities in schools



Blenheim House Duncombe Street Leeds, LS1 4PL

PHE Yorkshire & the Humber Centre T +44 0113 855 7359

www.gov.uk/phe

Protecting and improving the nation's health

13 August 2018

To whom it may concern,

Advice on the General Data Protection Regulation and primary school health data collections

This letter provides advice on the lawful basis under the General Data Protection Regulation (GDPR) for children's personal information to be used for height and weight measurements, dental surveys and vaccinations in primary schools.

The key message is that **no change** is needed to the current ways in which children's personal information is used and shared for these primary school health data collections to be lawful under the GDPR.

GDPR and the lawful basis for the primary school health data collections

The GDPR became UK law on 25 May 2018. It updates and strengthens the ways in which personal data is protected⁸. The GDPR is an evolution in data protection legislation rather than a revolution.

All processing of personal data – meaning <u>all aspects</u> of the collection, use and sharing of personal data about identifiable individuals⁹ – must have a lawful basis under the GDPR. Article 6 of the GDPR sets out the range of purposes for which personal data

⁸ For further information on the GDPR can be found on the Information Commissioner's Office website: https://ico.org.uk/for-organisations/guide-to-the-general-data-protection-regulation-gdpr 9 https://ico.org.uk/for-organisations/guide-to-the-general-data-protection-regulation-gdpr/key-definitions/

can be lawfully processed. Article 9 sets out the associated conditions for the lawful processing of 'special categories' of personal data, including data about health.

Consent is one of the lawful bases for processing personal data under the GDPR but is <u>not</u> the lawful basis for the primary school health data collections. Instead, this is provided by varying combinations of the GDPR articles that cover:

- compliance with a legal obligation
- the exercise of official authority
- medical diagnosis or the provision of healthcare or treatment
- public interest in the area of public health

No change is needed to the current ways in which parents are informed of the primary school health data collections for these to be lawful under the GDPR. A more detailed explanation for each of the collections is provided below.

GDPR and child height and weight measurements

All local authorities in England are required to collect information on the height and weight of Reception and Year-6 school children as part of the National Child Measurement Programme (NCMP).

The NCMP data is used locally to inform the planning and delivery of health improvement services for children, and nationally to monitor trends in child obesity and overweight and support local public health initiatives.

The official authority for the NCMP is provided by The Local Authorities (Public Health Functions and Entry to Premises by Local Healthwatch Representatives) Regulations 2013¹⁰ and The Local Authority (Public Health, Health and Wellbeing Boards and Health Scrutiny) Regulations 2013¹¹. This official authority means that the lawful basis for processing children's personal data for this purpose is considered to be provided by:

- GDPR Article 6(1)(c) processing is necessary for compliance with a legal obligation
- GDPR Article 6(1)(e) processing is necessary for the performance of a task carried out in the public interest or in the exercise of official authority

_

¹⁰ www.legislation.gov.uk/uksi/2013/351/contents/made

¹¹ www.legislation.gov.uk/uksi/2013/218/contents/made

 GDPR Article 9(2)(h) - processing is necessary for medical diagnosis, the provision of health or social care or treatment or the management of health or social care systems

Informing parents

The NCMP Regulations state that parents must be provided with the opportunity to withdraw their children from participation in the height and weight measurements.

<u>No change</u> is required to the way in which parents or persons with parental responsibility are provided with this opportunity for the 2018 to 2019 school year onwards. Schools should continue to use the template information letter provided by Public Health England to inform parents that they can withdraw their children from the measurements¹².

The NCMP regulations also state that children's personal data can be shared by schools with the local authority or those working on behalf by the local authority to carry out the height and weight measurements¹³. This sharing continues to be lawful under the GDPR.

GDPR and dental health surveys

All local authorities in England are required to undertake dental surveys as part of a programme of work to help improve the dental health of people in their area.

The official authority for dental health surveys is provided by The NHS Bodies and Local Authorities (Partnership Arrangements, Care Trusts, Public Health and Local Healthwatch) Regulations 2012¹⁴. This official authority means that the lawful basis for processing children's personal data for this purpose is considered to be provided by:

- GDPR Article 6(1)(c) processing is necessary for compliance with a legal obligation
- GDPR Article 6(1)(e) processing is necessary for the performance of a task carried out in the public interest or in the exercise of official authority

14 www.legislation.gov.uk/uksi/2012/3094/contents/made

¹² The NCMP operational guidance and parental information letter template can be found at www.gov.uk/government/publications/national-child-measurement-programme-operational-guidance 13 Section 10 of The Local Authority (Public Health, Health and Wellbeing Boards and Health Scrutiny) Regulations 2013 (www.legislation.gov.uk/uksi/2013/218/contents/made)

 GDPR Article 9(2)(h) - processing is necessary for medical diagnosis, the provision of health or social care or treatment or the management of health or social care systems

Informing parents

Guidance on the management of dental surveys among 5-year-old children in primary schools is published by Public Health England¹⁵.

Dental surveys involve a physical examination so the guidance states that the written agreement of parents or persons with parental responsibility must be obtained for their children to be included in a survey.

<u>No change</u> is required to the way in which this written agreement is obtained. Primary schools should continue to use the template information letter and agreement form provided by Public Health England. Only children for whom parental agreement has been received should be included in a survey.

GDPR and vaccinations

The Secretary of State for Health & Social Care is required to take steps to protect the public from disease, such as by providing vaccination services. This specific responsibility is fulfilled by NHS England, which works with local authorities to vaccinate children in primary schools.

The official authority for the vaccination for primary school children is provided by the Health & Social Care Act 2012¹⁶. This official authority means that the lawful basis for processing children's personal data for this purpose is considered to be provided by:

- GDPR Article 6(1)(e) processing is necessary for the performance of a task carried out in the public interest or in the exercise of official authority
- GDPR Article 9(2)(h) processing is necessary for medical diagnosis, the provision of health or social care or treatment or the management of health or social care systems
- GDPR Article 9(2)(i) processing is necessary for reasons of public interest in the area of public health

¹⁵ The national protocol for the 2016/17 survey of 5-year-old children can be found at www.nwph.net/dentalhealth/survey-results%205(16_17).aspx

¹⁶ www.legislation.gov.uk/ukpga/2012/7/contents/enacted

Informing parents

Guidance on the administration of vaccinations is published by Public Health England¹⁷.

This guidance states that the agreement of parents or persons with parental responsibility must be obtained before a vaccine is administered to children in primary schools.

<u>No change</u> is required to the way in which this agreement is obtained. Schools should continue to work with the healthcare teams providing vaccinations in schools, and use the template information letter and parental agreement form provided by Public Health England¹⁸. Only children for whom parental agreement has been received should be vaccinated.

Summary

No change is needed to the current ways in which children's personal information is used and shared for the primary school health data collections to be lawful under the GDPR.

The lawful basis under the GDPR for the height and weight measurements, dental surveys and vaccinations of children in primary schools is <u>not</u> provided by consent – it is provided by varying combinations of 'compliance with a legal obligation', 'exercise of official authority', 'medical diagnosis or the provision of health care or treatment', and 'public interest in the area of public health'.

However, parents or persons with parental responsibility must still be provided with the opportunity to withdraw their children from the height and weight measurements. Their written agreement must also be obtained for children to be included in a dental survey or to be vaccinated in primary schools.

Yours faithfully

Dr Andrew Furber

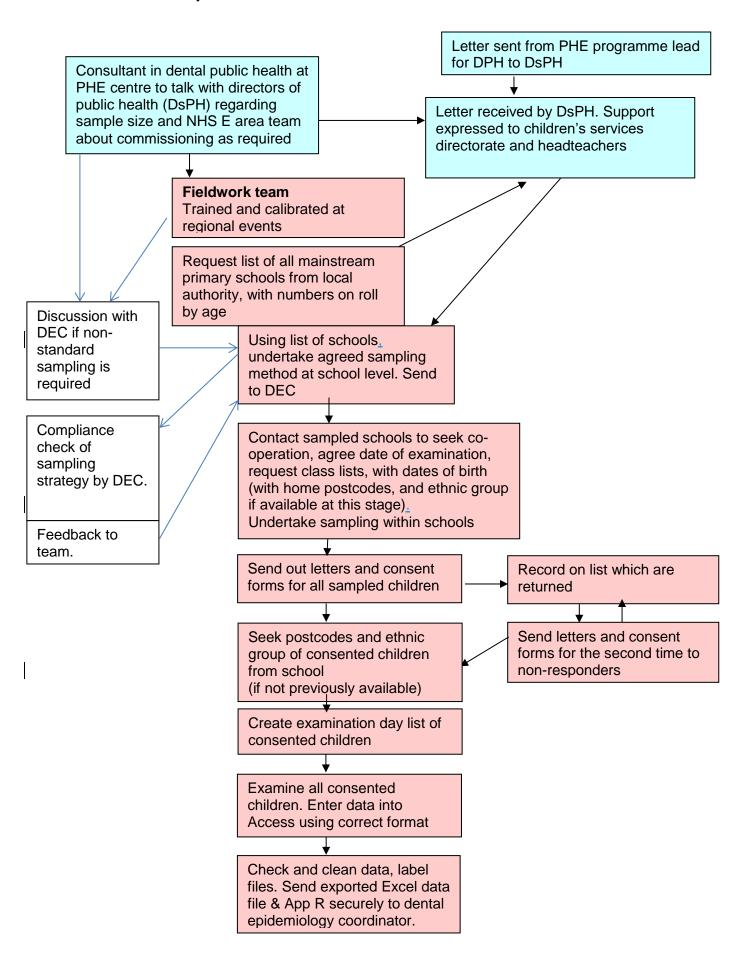
Andre From

Lead Centre Director for Dental Public Health

¹⁷ www.gov.uk/government/collections/immunisation

¹⁸ www.gov.uk/government/publications/flu-vaccination-in-schools

Appendix F. Stages for PHE dental public health epidemiology programme teams to undertake the survey



Appendix G. Operational timetable

Training for dental epidemiology coordinators (DECs) – national protocol	and and ard July 2019	
National clinical training and calibration for standard examiners	- 2 nd and 3 rd July 2018	
Regional training and calibration for fieldwork teams	September 2018	
Data collection and ongoing data entry	To start immediately after regional training and calibration and completed by 30 June 2019	
Completion of data checking and labelling of local authority data files. Secure forwarding of cleaned data files to DECs as soon as possible before deadline.	By 31 July 2019.	
DECs to upload summaries and copies of local authority data files to the dental public health epidemiology team (DPHET)	To be uploaded as and when they have been checked, completed by 31 August 2019.	
DPHET - Checking of data, returning errors for clarification by fieldwork teams via DECs, and collation of clean, verified data	As and when data files arrive.	
Risk Factors Intelligence Team/DPHET – compute estimates for local authorities	From September 2019.	
Publication of results on website www.nwph.net/dentalhealth/	December 2019 or four months after receipt of last data set dependent upon PHE gateway.	
Feedback of cleaned anonymised data	December 2019 or four months after receipt of last data set.	

Appendix H. Safe use of Daray lights for dental epidemiology fieldwork

The Daray lamps recommended as standard for dental epidemiology fieldwork are fit for purpose, but it is likely that many dental epidemiology fieldwork teams are using Daray lamps that are now some years old. It is important that they are used and maintained correctly to ensure they are safe. This advice is provided in conjunction with Daray Ltd.


These lamps should be portable appliance tested (PAT), as with any electrical equipment, and signs of damage noted and acted upon.

The clamps should be fitted and used correctly and checked to ensure they are firmly fixed to a work surface. For this reason it is best practice to establish a set examination site at a venue and avoid moving around from one room to another.


The Pivot D2 clamp has replaced the Pivot D clamp and can be sourced from Daray Ltd.

The pictures below show how the clamp with a silver clamping bar should be fitted to ensure that the block of the clamp is in full contact with the base of the desk or table surface (pictures 1 and 2). If the wedge-shaped bar is fitted upside down, it will not be stable (pictures 3 and 4).

Examiners should check that the lamp is stable before undertaking examinations.

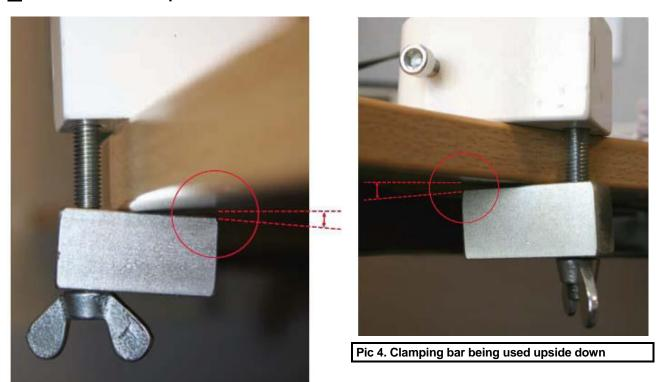


Pic 1. Correct fitting and use of the clamp



Pic 2. Correct fitting and use of the clamp. Note the surface contact along the length of the clamp

Incorrect use of clamp:



Pic 3. Clamping car being used upside down

The moving arm should be able to move freely within the socket so that the lamp can be turned without moving the clamping mechanism. This may require the application of a little lubricant to the spigot.

It should be noted that Daray Ltd also manufacture lamps with LED bulbs. These are <u>unsuitable</u> for dental examination as they are too bright for eye safety and they provide a level of light that is too intense for diagnosis and recording of caries. Only the dental survey lamps with **halogen** bulbs should be used.

Appendix I. Sources of information

- This national protocol, Access data collection format and appendices are all available from the DPHIP website: www.nwph.net/dentalhealth/
- If home postcodes cannot be obtained from schools, school nurses, school health clerks or local child health information services, these can be obtained by cross referencing the volunteer's address in the relevant Royal Mail postal address book: www.royalmail.com/address-book
- Alternatively, use the Royal Mail postcodes on-line at: www.royalmail.com/portal/rm/postcodefinder
- Light source. If a new unit is required to replace a Daray Versatile (this is no longer produced), then alternatives are:

Either the Daray X100 HD Halogen with various options for desk-mounting (£280) plus VAT). This is made specially for dental epidemiology examinations, so does not appear in the products on the website.

Sales Team: Daray Ltd

Tel: 0800 804 8384 **Edison House** Tel: 0333 321 0971 Robian Way Fax: 0333 321 0973 Swadlincote

Derbyshire E-mail: sales@daray.co.uk

DE11 9DH

www.daray.co.uk

www.brandon-medical.com

Or Brandon medical examination halogen light with desk mounting option MT6008D (£395.95 plus VAT) Replacement bulb: LF12V2W (£14.95 plus VAT).

Brandon Medical Co Ltd Tel: 0113 277 7393 Elmfield Road Fax: 0113 272 8844

Morley Email: enquiries@brandon-

medical.com Leeds

LS27 0EL

Appendix J. List of codes for local authorities

Upper-tier local authority	Upper code	Lower-tier local authority	Lower code
Barking and Dagenham	E09000002	Barking and Dagenham	E09000002
Barnet	E09000003	Barnet	E09000003
Barnsley	E08000016	Barnsley	E08000016
Bath and North East Somerset	E06000022	Bath and North East Somerset	E06000022
Bedford	E06000055	Bedford	E06000055
Bexley	E09000004	Bexley	E09000004
Birmingham	E08000025	Birmingham	E08000025
Blackburn with Darwen	E06000008	Blackburn with Darwen	E06000008
Blackpool	E06000009	Blackpool	E06000009
Bolton	E08000001	Bolton	E08000001
Bournemouth	E06000028	Bournemouth	E06000028
Bracknell Forest	E06000036	Bracknell Forest	E06000036
Bradford	E08000032	Bradford	E08000032
Brent	E09000005	Brent	E0900005
Brighton and Hove	E06000043	Brighton and Hove	E06000043
Bristol, City of	E06000023	Bristol, City of	E06000023
Bromley	E09000006	Bromley	E09000006
		Aylesbury Vale	E07000004
		Chiltern	E07000005
Buckinghamshire	E10000002	South Bucks	E07000006
		Wycombe	E07000007
Bury	E08000002	Bury	E08000002
Calderdale	E08000033	Calderdale	E08000033
		Cambridge	E07000008
		East Cambridgeshire	E07000009
Cambridgeshire	E10000003	Fenland	E07000010
-		Huntingdonshire	E07000011
		South Cambridgeshire	E07000012
Camden	E09000007	Camden	E09000007
Central Bedfordshire	E06000056	Central Bedfordshire	E06000056
Cheshire East	E06000049	Cheshire East	E06000049
Cheshire West and Chester	E06000050	Cheshire West and Chester	E06000050
City of London	E09000001	City of London	E09000001
Cornwall	E06000052	Cornwall	E06000052
County Durham	E06000047	County Durham	E06000047
Coventry	E08000026	Coventry	E08000026
Croydon	E09000008	Croydon	E09000008
-		Allerdale	E07000026
		Barrow-in-Furness	E07000027
Cumbria	E10000006	Carlisle	E07000028
		Copeland	E07000029
	1		

Upper-tier local authority	Upper code	Lower-tier local authority	Lower code
Cumbria	E10000006	South Lakeland	E07000031
Darlington	E06000005	Darlington	E06000005
Derby	E06000015	Derby	E06000015
		Amber Valley	E07000032
		Bolsover	E07000033
		Chesterfield	E07000034
Daylovakina	E4000007	Derbyshire Dales	E07000035
Derbyshire	E10000007	Erewash	E07000036
		High Peak	E07000037
		North East Derbyshire	E07000038
		South Derbyshire	E07000039
		East Devon	E07000040
		Exeter	E07000041
		Mid Devon	E07000042
Description	F4000000	North Devon	E07000043
Devon	E10000008	South Hams	E07000044
		Teignbridge	E07000045
		Torridge	E07000046
		West Devon	E07000047
Doncaster	E08000017	Doncaster	E08000017
		Christchurch	E07000048
		East Dorset	E07000049
Damet	E4000000	North Dorset	E07000050
Dorset	E10000009	Purbeck	E07000051
		West Dorset	E07000052
		Weymouth and Portland	E07000053
Dudley	E08000027	Dudley	E08000027
Ealing	E09000009	Ealing	E09000009
East Riding of Yorkshire	E06000011	East Riding of Yorkshire	E06000011
		Eastbourne	E07000061
		Hastings	E07000062
East Sussex	E10000011	Lewes	E07000063
		Rother	E07000064
		Wealden	E07000065
Enfield	E09000010	Enfield	E09000010
		Basildon	E07000066
		Braintree	E07000067
		Brentwood	E07000068
Faces	E40000040	Castle Point	E07000069
Essex	E10000012	Chelmsford	E07000070
		Colchester	E07000071
		Epping Forest	E07000072
		Harlow	E07000073

Upper-tier local authority	Upper code	Lower-tier local authority	Lower code
		Maldon	E07000074
Essex	E10000012	Rochford	E07000075
ESSex	E10000012	Tendring	E07000076
		Uttlesford	E07000077
Gateshead	E08000020	Gateshead	E08000020
		Cheltenham	E07000078
		Cotswold	E07000079
Olassa atauahina	F40000040	Forest of Dean	E07000080
Gloucestershire	E10000013	Gloucester	E07000081
		Stroud	E07000082
		Tewkesbury	E07000083
Greenwich	E09000011	Greenwich	E09000011
Hackney	E09000012	Hackney	E09000012
Halton	E06000006	Halton	E06000006
Hammersmith and Fulham	E09000013	Hammersmith and Fulham	E09000013
		Basingstoke and Deane	E07000084
		East Hampshire	E07000085
		Eastleigh	E07000086
		Fareham	E07000087
	E10000014	Gosport	E07000088
Hampshire		Hart	E07000089
·		Havant	E07000090
		New Forest	E07000091
		Rushmoor	E07000092
		Test Valley	E07000093
		Winchester	E07000094
Haringey	E09000014	Haringey	E09000014
Harrow	E09000015	Harrow	E09000015
Hartlepool	E06000001	Hartlepool	E06000001
Havering	E09000016	Havering	E09000016
Herefordshire, County of	E06000019	Herefordshire, County of	E06000019
•		Broxbourne	E07000095
		Dacorum	E07000096
		East Hertfordshire	E07000097
		Hertsmere	E07000098
		North Hertfordshire	E07000099
Hertfordshire	E10000015	St Albans	E07000240
		Stevenage	E07000101
		Three Rivers	E07000102
		Watford	E07000103
		Welwyn Hatfield	E07000241
Hillingdon	E09000017	Hillingdon	E09000017
Hounslow	E09000018	Hounslow	E09000018

Upper-tier local authority	Upper code	Lower-tier local authority	Lower code
Isle of Wight	E06000046	Isle of Wight	Isle of Wight
Isles of Scilly	E06000053	Isles of Scilly	Isles of Scilly
Islington	E09000019	Islington	Islington
Kensington and Chelsea	E09000020	Kensington and Chelsea	Kensington
		Ashford	E07000105
		Canterbury	E07000106
		Dartford	E07000107
		Dover	E07000108
		Gravesham	E07000109
		Maidstone	E07000110
Kent	E10000016	Sevenoaks	E07000111
		Folkestone and Hythe (was Shepway)	E07000112
		Swale	E07000113
		Thanet	E07000114
		Tonbridge and Malling	E07000115
		Tunbridge Wells	E07000116
Kingston upon Hull, City of	E06000010	Kingston upon Hull, City of	E06000010
Kingston upon Thames	E09000021	Kingston upon Thames	E09000021
Kirklees	E08000034	Kirklees	E08000034
Knowsley	E08000011	Knowsley	E08000011
Lambeth	E09000022	Lambeth	E09000022
		Burnley	E07000117
		Chorley	E07000118
		Fylde	E07000119
		Hyndburn	E07000120
		Lancaster	E07000121
	E4000047	Pendle	E07000122
Lancashire	E10000017	Preston	E07000123
		Ribble Valley	E07000124
		Rossendale	E07000125
		South Ribble	E07000126
		West Lancashire	E07000127
		Wyre	E07000128
Leeds	E08000035	Leeds	E08000035
Leicester	E06000016	Leicester	E06000016
		Blaby	E07000129
		Charnwood	E07000130
		Harborough	E07000131
Leicestershire	E10000018	Hinckley and Bosworth	E07000132
		Melton	E07000133
		North West Leicestershire	E07000134
		Oadby and Wigston	E07000135
Lewisham	E09000023	Lewisham	E09000023

Upper-tier local authority	Upper code	Lower-tier local authority	Lower code
		Boston	E07000136
		East Lindsey	E07000137
		Lincoln	E07000138
Lincolnshire	E10000019	North Kesteven	E07000139
		South Holland	E07000140
		South Kesteven	E07000141
		West Lindsey	E07000142
Liverpool	E08000012	Liverpool	E08000012
Luton	E06000032	Luton	E06000032
Manchester	E08000003	Manchester	E08000003
Medway	E06000035	Medway	E06000035
Merton	E09000024	Merton	E09000024
Middlesbrough	E06000002	Middlesbrough	E06000002
Milton Keynes	E06000042	Milton Keynes	E06000042
Newcastle upon Tyne	E08000021	Newcastle upon Tyne	E08000021
Newham	E09000025	Newham	E09000025
		Breckland	E07000143
		Broadland	E07000144
		Great Yarmouth	E07000145
Norfolk	E10000020	King's Lynn and West Norfolk	E07000146
		North Norfolk	E07000147
		Norwich	E07000148
		South Norfolk	E07000149
North East Lincolnshire	E06000012	North East Lincolnshire	E06000012
North Lincolnshire	E06000013	North Lincolnshire	E06000013
North Somerset	E06000024	North Somerset	E06000024
North Tyneside	E08000022	North Tyneside	E08000022
		Craven	E07000163
		Hambleton	E07000164
		Harrogate	E07000165
North Yorkshire	E10000023	Richmondshire	E07000166
		Ryedale	E07000167
		Scarborough	E07000168
		Selby	E07000169
		Corby	E07000150
		Daventry	E07000151
		East Northamptonshire	E07000152
Northamptonshire	E10000021	Kettering	E07000153
		Northampton	E07000154
		South Northamptonshire	E07000155
		Wellingborough	E07000156
Northumberland	E06000048	Northumberland	E06000048
Nottingham	E06000018	Nottingham	E06000018

Upper-tier local authority	Upper code	Lower-tier local authority	Lower code
		Ashfield	E07000170
		Bassetlaw	E07000171
		Broxtowe	E07000172
Nottinghamshire	E10000024	Gedling	E07000173
		Mansfield	E07000174
		Newark and Sherwood	E07000175
		Rushcliffe	E07000176
Oldham	E08000004	Oldham	E08000004
		Cherwell	E07000177
		Oxford	E07000178
Oxfordshire	E10000025	South Oxfordshire	E07000179
		Vale of White Horse	E07000180
		West Oxfordshire	E07000181
Peterborough	E06000031	Peterborough	E06000031
Plymouth	E06000026	Plymouth	E06000026
Poole	E06000029	Poole	E06000029
Portsmouth	E06000044	Portsmouth	E06000044
Reading	E06000038	Reading	E06000038
Redbridge	E09000026	Redbridge	E09000026
Redcar and Cleveland	E06000003	Redcar and Cleveland	E06000003
Richmond upon Thames	E09000027	Richmond upon Thames	E09000027
Rochdale	E08000005	Rochdale	E08000005
Rotherham	E08000018	Rotherham	E08000018
Rutland	E06000017	Rutland	E06000017
Salford	E08000006	Salford	E08000006
Sandwell	E08000028	Sandwell	E08000028
Sefton	E08000014	Sefton	E08000014
Sheffield	E08000019	Sheffield	E08000019
Shropshire	E06000051	Shropshire	E06000051
Slough	E06000039	Slough	E06000039
Solihull	E08000029	Solihull	E08000029
		Mendip	E07000187
		Sedgemoor	E07000188
Somerset	E10000027	South Somerset	E07000189
		Taunton Deane	E07000190
		West Somerset	E07000191
South Gloucestershire	E06000025	South Gloucestershire	E06000025
South Tyneside	E08000023	South Tyneside	E08000023
Southampton	E06000045	Southampton	E06000045
Southend-on-Sea	E06000033	Southend-on-Sea	E06000033
Southwark	E09000028	Southwark	E09000028
St. Helens	E08000013	St. Helens	E08000013

Upper-tier local authority	Upper code	Lower-tier local authority	Lower code
		Cannock Chase	E07000192
		East Staffordshire	E07000193
		Lichfield	E07000194
Staffordshire	E10000028	Newcastle-under-Lyme	E07000195
Stanordshire	E10000028	South Staffordshire	E07000196
		Stafford	E07000197
		Staffordshire Moorlands	E07000198
		Tamworth	E07000199
Stockport	E08000007	Stockport	E08000007
Stockton-on-Tees	E06000004	Stockton-on-Tees	E06000004
Stoke-on-Trent	E06000021	Stoke-on-Trent	E06000021
		Babergh	E07000200
		Forest Heath	E07000201
		Ipswich	E07000202
Suffolk	E10000029	Mid Suffolk	E07000203
		St Edmundsbury	E07000204
		Suffolk Coastal	E07000205
		Waveney	E07000206
Sunderland	E08000024	Sunderland	E08000024
		Elmbridge	E07000207
		Epsom and Ewell	E07000208
		Guildford	E07000209
		Mole Valley	E07000210
Surrey		Reigate and Banstead	E07000211
	E10000030	Runnymede	E07000212
		Spelthorne	E07000213
		Surrey Heath	E07000214
		Tandridge	E07000215
		Waverley	E07000216
		Woking	E07000217
Sutton	E09000029	Sutton	E09000029
Swindon	E06000030	Swindon	E06000030
Tameside	E08000008	Tameside	E08000008
Telford and Wrekin	E06000020	Telford and Wrekin	E06000020
Thurrock	E06000034	Thurrock	E06000034
Torbay	E06000027	Torbay	E06000027
Tower Hamlets	E09000030	Tower Hamlets	E09000030
Trafford	E08000009	Trafford	E08000009
Wakefield	E08000036	Wakefield	E08000036
Walsall	E08000030	Walsall	E08000030
Waltham Forest	E09000031	Waltham Forest	E09000031
Wandsworth	E09000032	Wandsworth	E09000032
Warrington	E06000007	Warrington	E06000007

Upper-tier local authority	Upper code	Lower-tier local authority	Lower code
		North Warwickshire	E07000218
		Nuneaton and Bedworth	E07000219
Warwickshire	E10000031	Rugby	E07000220
		Stratford-on-Avon	E07000221
		Warwick	E07000222
West Berkshire	E06000037	West Berkshire	E06000037
		Adur	E07000223
		Arun	E07000224
		Chichester	E07000225
West Sussex	E10000032	Crawley	E07000226
		Horsham	E07000227
		Mid Sussex	E07000228
		Worthing	E07000229
Westminster	E09000033	Westminster	E09000033
Wigan	E08000010	Wigan	E08000010
Wiltshire	E06000054	Wiltshire	E06000054
Windsor and Maidenhead	E06000040	Windsor and Maidenhead	E06000040
Wirral	E08000015	Wirral	E08000015
Wokingham	E06000041	Wokingham	E06000041
Wolverhampton	E08000031	Wolverhampton	E08000031
		Bromsgrove	E07000234
		Malvern Hills	E07000235
Managatanahina	E10000034	Redditch	E07000236
Worcestershire	E1000034	Worcester	E07000237
		Wychavon	E07000238
		Wyre Forest	E07000239
York	E06000014	York	E06000014

Source: From ONS Geographical Lookups.

Appendix K. Guide for date-of-birth bands for survey of 5-year olds 2018 to 2019

For this month of exam	(Children born within these ranges will definitely be 5-years old)		(There may also be a few more in these ranges)	
\	Earliest birth month and year	Latest birth month and year	Birth month/year Check day of birth * and **	
September 2018	October 2012	August 2013	September 2012 and 2013*	
October 2018	November 2012	September 2013	October 2012 and 2013*	
November 2018	December 2012	October 2013	November 2012 and 2013*	
December 2018	January 2013	November 2013	December 2012 and 2013*	
January 2019	February 2013	December 2013	January 2013 and 2014**	
February 2019	March 2013	January 2014	February 2013 and 2014**	
March 2019	April 2013	February 2014	March 2013 and 2014**	
April 2019	May 2013	March 2014	April 2013 and 2014**	
May 2019	June 2013	April 2014	May 2013 and 2014**	
June 2019	July 2013	May 2014	June 2013 and 2014**	
July 2019	August 2013	June 2014	July 2013 and 2014**	

^{*} If born 2012, birth day should be later than day of exam. If born 2013, birth day should be same day or before day of exam.

^{**} If born 2013, birth day should be later than day of exam. If born 2014, birth day should be same day or before day of exam.

Appendix L. Consent form and information sheet. To be added to headed notepaper. Only minor modifications are acceptable. Local details to be added.

Public Health England Dental Public Health Epidemiology Programme Dental health survey of 5-year olds 2018 to 2019

Please will you help with a survey of child dental health?

We are asking parents of 5-year-old children to agree to them taking part in this national survey. There is more information on this sheet but, in short, you are being asked to sign the form below and return it to school to show you agree to your child having a very quick examination of their teeth in school. This is to collect information about whether dental health is improving in this age group and to allow different areas to be compared. You might like to see a short film which shows parents what happens on examination day and explains why it is important that parents support the survey by returning their child's consent form. URL Link: https://youtu.be/BzrjK8HRpD8

As part of the survey we will be asking the school to share information they already have, including date of birth, home postcode and ethnic group. The information about your child will be stored in a computer file which will be password protected and only dental staff, Public Health England staff and authorised users will have access to it.

All children should be taken to their own dentist for check-ups, advice and care.

CONSENT TO TAKE PART – please return this page to school

My child's name is (insert name)
Please tick appropriate boxes below:
I have read and understood the information in the leaflet for the above survey and have had the opportunity to consider the information
Yes, I agree to my child taking part in the dental survey
Or No, I do not want my child to be included
Signed(parent or guardian) Date
Name (block capitals)

If you have any questions about the survey please ask the survey team [contact details] or have a look at the questions below.

Q What is the survey about?

This year surveys are being carried out all across England to find out more about dental health among 5-year-old children. The information will be used to plan local dental health services in the future.

Parents of children attending your child's school are being asked if they would agree to their child taking part by signing the form and returning it to school. Participation is voluntary, although if lots of children take part then the information is more accurate.

You might like to see a short film which shows parents what happens on examination day and explains why it is important that parents support the survey by returning their child's consent form. URL Link: https://youtu.be/BzrjK8HRpD8

Q Why your help is important

The survey will produce much better information if lots of children to take part. It doesn't matter what their dental condition is like, we need to include those with big and little problems, those with perfect teeth and those with not-so-perfect teeth, those who attend their own dentist and those who don't.

The examining dentists just want to record what they find.

Q Who is running the survey?

An NHS dental team, including a fully qualified dental clinician, which is trained and experienced in carrying out surveys of dental health of very young children. The survey is being coordinated by Public Health England (PHE).

Q Who is being asked to take part?

All or some children at your child's school who will have had their 5th birthday by the time the survey team visit will be asked to take part.

The school has been selected at random from a list of all schools in the area and they have kindly agreed to host the survey team.

Q What are volunteers being asked to do?

The children will be asked to have a very simple and quick dental examination at school. The dentist or dental therapist and an assistant who are trained to do this work will only do a simple examination. No treatment will be provided. The dentist will use fresh disposable gloves and sterilised mirrors for each child. The check takes only a few minutes and we will let you know if we find anything wrong. We would be pleased to see you at the school if you would like to be present.

This examination cannot be as thorough as the one done by your own dentist so parents should still take their children for regular check-ups with their own dentist.

Q Can I withdraw my child from the study at any time?

You are free to withdraw your consent at any stage before the examination by contacting the school and you do not need to give a reason for withdrawing. As the study is anonymous we will not be able to identify your child's information, so you can't withdraw it later on.

Q Who will use the results?

The results will be grouped together by PHE who will write a report which will be used by a range of people who will use the information to help with their work. This will include the NHS, to help with local planning of treatment services, to support local authorities with their responsibility for monitoring the health, including oral health, of their local population and the Department of Health.

A number of other government departments and agencies may also use the results. Survey information may also be shared with researcher partners who are viewed by PHE as fit to carry out suitable research.

Publications based on the data will be made available on the PHE website and might be published in journals from Spring 2020. You can see the results of similar surveys on this website: www.nwph.net/dentalhealth/

Q Is the survey confidential?

Yes, the information you give us will be treated as strictly confidential as directed by the Code of Practice adopted by the NHS and the General Data Protection Regulations, 2018, and will only be used for statistical research purposes.

As part of the survey we will be asking the school to share information they already have, including name, date of birth, home postcode and ethnic group. The information about your child will be stored in a computer file which will be password-protected and only dental staff and Public Health England staff will have access to it. No names or addresses will be recorded on the survey forms – just a postcode and a code for ethnic group.

The information will be used to produce statistics that will not identify any individuals; instead information about groups of people will be reported. Survey information is also provided to other approved organisations for statistical purposes only. All such statistics produced are subject to similar codes and the same standards of protection are applied to your information at all times.

The consent forms and all other data will be securely transported and held by the survey team who will be the only people who will have access to it. As soon as the survey results are published the consent forms and other data will be securely disposed of by survey teams who are used to dealing with such information.

If you have questions, comments or complaints contact:

Thank you very much for your help, and for returning the signed form to your child's school.

Appendix Li. Information letter and consent form enhanced with pictures

Dear Parent

Checking children's teeth

Every year we check over 100,000 children's teeth to help make dentist services better for all children.



This year we would like your child to take part.

We plan to do the checks on

This letter has some information about the checks and a form to fill in so you can say yes or no.

1. Why do we check children's teeth?

We check to see if they have any decay. This lets us find out if different groups of children or children in other areas have better or worse teeth. Our reports are then

used to help plan a better dentist service in all areas.



All of our reports are put up on a website: www.nwph.net/dentalhealth/

8 9 10 11 12 13 14

15 16 17 18 19 20 21

22 23 24 25 26 27 28

29 30 31



We keep all the information about your child private



2. Why we chose your child

First of all we pick out some schools in an area. This could be any school.

Then, in small schools we ask all the 5-year-old children to take part and in big schools only some children are chosen.

3. We have to ask you if we can check your child's teeth

It is up to you to say yes or no.



If you are happy for your child to take part, you need to tick



You can also change your mind at any time - please let us or the school know if you do.

4. What happens in the check

We are happy for you to come along if you want to.

A dentist and assistant will visit the school. They will make sure everything is clean.

We don't do any treatment, just a quick check. The check only takes a few minutes, and we will let you know if we find anything wrong.

All children still need to visit their own dentist for check-ups.

You can see a short film which shows what happens at the survey and why it is important that parents support the survey by returning their child's consent form. URL Link: https://youtu.be/BzrjK8HRpD8



5. How we use the information

We ask the school for names, dates of birth and home postcode.

This information and the results of the checks are sent to Public Health England who put it all together.

They keep it all safe and secret.



When they have done that, all the personal information will be destroyed



6. How to find out more

Thank you for reading this letter.

Please feel free to email or callany questions.	If you have
Call:	
Email:	

Form to send back to school, please



My child's name is:
They are in Class:
Checking my child's teeth
I understood the information about teeth checks and I agree to have my child's teeth checked
Yes
□ No
Signed(Parent or Guardian)
Date:
Full Name:(Please print)

Appendix Lii. Information letter for local authorities where parents provide core agreement to whole of school life health surveillance. To be added to headed notepaper and the Q and A pages from appendix L – local details to be added, minor modifications are acceptable

Dear Parent,

Public Health England dental public health epidemiology programme, oral health survey of 5-year-old children, 2018 to 2019

We are letting parents of 5-year-old children at your child's school know that this national survey is taking place. The aim is to collect information about whether dental health is improving in this age group and to allow different areas to be compared.

You gave your agreement for your child to have dental checks in school, and this letter tells you about this year's dental survey of 5-year olds which is planned to take place on

No treatment will be provided, just a quick examination. All children still need to visit their own dentist for regular check-ups.

There is more information on this sheet but, in short, we are just checking that you are still happy for your child to have a very quick examination of their teeth in school. If you wish to withdraw your consent at any stage please contact the school or the number given below.

You might like to see a short film which shows parents what happens on examination day. URL Link: https://youtu.be/BzrjK8HRpD8

As part of the survey we will be asking the school to share information they already have, including date of birth, home postcode and ethnic group. The information about your child will be stored in a computer file which will be password-protected, and only dental staff, Public Health England staff and authorised users will have access to it.

Appendix Liii. Statement and consent-signing section for use where annual school-based block signing systems are in place. To be added to headed notepaper and the Q and A pages from Appendix L – local details to be added, minor modifications are acceptable

CONSENT FORM for Public Health England dental public health epidemiology programme, oral health survey of 5-year-old children, 2018 to 2019.

I have had the opportunity to see the information letter about the 2018/2019 oral health survey of 5-year-olds. I am aware that I should continue to take my child for routine dental care.

My child's name is (insert name)	Class
Please tick appropriate box below:	
Yes, I agree to my child taking part in the dental survey	
No, I do not want my child to be included in the dental survey	
Signed(parent or guardian)) Date
Name (block capitals)	

Appendix M. Tracking list for schools to record which children have returned consent forms

PHE dental public health epidemiology programme, 2018-19 Return of consent forms - Class

Child's name	Tick when form	Notes
Crilic 3 Harrie	returned	Notes
	701011100	
	<u> </u>	I .

Appendix N. Maximising consent returns (excerpt from 'The good practice guide for dental epidemiology. Advice and guidance for local authorities, fieldwork teams and other stakeholders').

The value of epidemiological surveys is maximised if high proportions of potential participants agree to take part. Dental surveys of 5-year-old children in England require parents to give written consent and there are varied levels of response for each school and each local authority. Non-return of consent forms is far more prevalent than parents refusing to give consent so action by a range of agencies should focus on encouraging parents to return completed forms. Local authorities, fieldwork teams and schools all have a role here.

What can local authorities do?

Local authorities can play a key role in engagement with schools via the directorate responsible for schools and education. A letter of support for the survey from the relevant director and director of public health outlining the purpose of the survey, details of data-sharing arrangements in place and encouraging general support for the survey can usefully alert headteachers and decision makers to the survey before fieldworkers attempt initial contact. This should ideally be addressed by name to the head of each sampled school a week or two in advance of contact being made with schools by fieldwork teams.

Local authorities could ensure information about the surveys is published on their websites and is visible in community and health centres local to schools taking part in the survey. If a member of the public health team in the local authority leads on oral/dental health, this person should be well informed about the purpose and general running of the survey and be able to answer any related queries or forward these to the relevant fieldwork team.

Many local authorities contract an oral health improvement worker or team and these should be included in discussions with the fieldwork team as early as possible as they are likely to have useful links within the community. Finally, with school nurses and health visitors now falling under the remit of local authorities there may be opportunities in the future for involvement of these groups in maximising consent returns.

Efforts to maximise consent returns should be at the school level (requiring co-operation from heads of school and from all staff involved in the delivery of consent forms) and at the level of parents and guardians of children to be surveyed. Reasons for non-participation at the school level include non-receipt of information by decision makers, concerns or confusion over data-sharing agreements, high workload of staff and lack of clarity over what the survey involves. Reasons for non-participation by parents and guardians include non-receipt of information, issues with language or literacy and low engagement with dental services in general.

What can fieldwork teams do?

Whilst there is no single solution that can overcome issues associated with poor consent return levels, a number of strategies have been found to positively impact on the response. Improvements of 12–22% in overall consent returns have been achieved by implementing some of the points below.

One of the principal reasons for reduced consent rates is due to non-return of forms irrespective of whether parents have chosen to consent to the survey or not. Practical experience has shown that school administrative processes and even individual staff within school offices can make the difference between success and failure in getting forms back from parents. Evidence has also shown that schools in some of the most deprived areas can achieve high levels of consent and the reverse seems to hold equally true. Developing a working relationship between the fieldwork team and the school is essential.

Planning and resourcing the effort

Where feasible, advanced agreement should be sought to ensure sufficient fieldwork staff are available to resource the consent process. It may be more efficient to concentrate resources over a short pre-determined time period, within which forms will be distributed and collected. A timetable of when each stage of the consent process will be undertaken could be used to allocate staff for shorter periods of time.

Communication with schools

Consent rates from previous surveys can be used to determine non-participating schools and those with historically low returns. A separate plan can then be devised to target these schools with additional administrative support. This has been shown to increase consent by up to 22% through developing a named point(s) of contact with whom regular communication is maintained. Experience suggests that meeting staff in person, rather than over the phone, is more likely to lead to a good working relationship.

London team colleagues have produced a short film for parents and schools to view. It can be accessed via this link: https://youtu.be/BzrjK8HRpD8 which can be added to information sheets.

The information sheet included in the protocol can be used and enhanced by adding in what steps the fieldwork team will take to support the school to optimise the return of consent forms. If a school has been sampled previously it may help to show the previous consent level in comparison with others.

It may be helpful for fieldwork teams to make reference to Ofsted's statement that applies:

Example text in relation to Ofsted:

"School attainment and health are closely linked. Children's health and wellbeing is an important area of Ofsted inspections and inspectors will continue to monitor this as part of the common inspection framework.

"Working with health providers, including through measuring and screening, can be an important way of demonstrating a focus on pupil health and wellbeing and can be used to inform parents and local communities about how successful the school is. This then has the potential to impact positively on the Ofsted inspection."

Administering the forms

Persistence is crucial as follow-up of non-responding and poor consent return schools will yield increased responses. Competing priorities in schools may mean forms are forgotten, left undistributed or are collected at the class level but not returned to the administrative office. Experience has shown that splitting the locality into areas and targeting each area in turn can be helpful in scheduling delivery and follow up.

Key actions

A number of simple tips can also assist schools in supporting the consent process. Some are more resource intensive than others but again the important points are persistence and working to lessen the impact on the school:

- Ask the school for a named point of contact with whom to liaise on matters relating to consent
- Recruit a named person at a school who can speak with parents and chase up non returns, (eg school nurse, family liaison worker, classroom assistant or parent volunteer)
- Provide materials in suitable format to publicise the survey to parents in newsletters, emails or posters on display in the school
- Use a table like that provided in the protocol to provide schools with written checklists of pupil names already divided by class list for ease of use. This should show which children have been sent consent letters and have a column to record returns
- Provide a clearly labelled, large collection envelope for returned forms with simple step-by-step instructions on it
- Ask schools about parent evenings or similar events where parents could be asked to consent
- Provide schools with spare forms and take copies along when visiting schools, delivering by hand whenever possible
- Consider whether posting letters and consent forms to home addresses with stamped, addressed envelopes may help if schools feel unable to directly support the process themselves
- Consider handing letters and consent forms directly to parents at pick-up time

Oral health survey of 5-year-old children, 2018-19. National protocol.

 Consider aligning with signing for other health issues by parents at start of school

Work with Primary Care Research Nurses, where available, with the local Clinical Research Network to increase consent returns at schools where these are particularly low.

Thh	enu	IX O.	Daic	COILE	Clion	21166	1 201	0-193	surve	y 01 5.	-уеа	rolds
1. Lo	wer-t	ier loca	al auth	ority na	ame _						2.	Examiner
3. Sc	hool r	name _							_ 4.	Туре с	of sch	nool (0 - Mainstream 1- Special support)
5. Sch	hool p	ostcoo	de	_	_	_	_	6. Da	ate of e	examina	ation	_ddmmyyyy_
				Low	er-tier	LA Co	de					Number of sampled child
7. Ch	ild ide	entity n	umber	·	_[_	_		[_		
8. Dat	te of b	oirth	<u>1 5</u>	_mr	my_	у	уу	9	. Hom	e posto	ode	
10a. F	Highe	r Ethni	city		(See se	ction 9.10	0)	10	Ob. Lo	ower Et	hnicit	y (See section 9.10)
11. Sa	ample	group	code	<u> _ </u>		ain sam Iditiona				ditional ditional		
12. Ex	xamin	ation s	status	.—-	0 - Ex 3 - Ab	amined sent	b	•	1 - Re _l 4 - Chi	peat ex ild refus	am sed	2 - Training 5 - Partial exam (for special school)
13. P	Plaque	e meas	sureme	ent _		Teeth Substa						ittle plaque visible lo assessment could be made
F	Right				UP	PER				Left		
	E	D	С	В	Α	Α	В	С	D	E		Tooth Codes
D											D	Extracted caries
0											0	
М											М	Surface Codes
В											В	Sound Hard, arrested caries
L											L	Decayed
F	Right				LO\	N ER				Left		Decay + pulpal involvement Roots only remaining
	E	D	С	В	Α	Α	В	С	D	Е		Filled and decayed
D											D	Filled, needs replacement Obvious sealant rest'n
О											0	Sealed surface
М											М	TraumaUnrecordable
В											В	Partial examinations in special
L											L	schools only Unseen tooth because cooperation withdrawn
14. <i>A</i>	Absce	ess / Se	epsis p	resent		0 - Ab	sent	1 – Pre	esent			
Option	nal m	easure	es									
15. 5	Spare	varial	ole		0 -		1 -			2	· -	3 -
16 5	Spare	variab	ole		0 -		1 -	<u>.</u>		2	: -	3 -
		· anab		ı——I	•		•			_	•	

Appendix P. Overview list and examination day sheet – for hard copy use PHE dental public health epidemiology programme, oral health survey of 5-year-old children, 2018-19

Name of school		School postcode
Date of examination//	Name of school contact	Telephone number

							Consent status – tick the box					Examination status of parental consented children – tick the box						
Child's names First Family name							Date of birth dd/mm/yyyy	Postcode	Ethnic of higher		+ve consent provided	Form returned parental consent refused	No form returned	Examined	Child absent	Child refused		

Appendix Q. Selected sections taken from the national protocol for the 2013 to 2014 oral health survey of 5- and 12-year-old children attending special support schools

2. Aim of the survey

The aim of the survey is to measure the prevalence and severity of dental caries among children attending special support schools within each local (education or upper tier) authority to provide a baseline for comparison in subsequent years.

This information can be used to:

- 2.1 Provide comparisons with children of the same age attending mainstream schools in the same area.
- 2.2 Inform part of a health-needs assessment, particularly Joint Strategic Needs Assessments.
- 2.3 Inform the local oral health improvement strategy.

4. Considerations for special support schools

4.1 Personnel

Ideally the survey examiner requires the skills of a dental epidemiologist and those of a clinician who is used to working with special needs children. He/she must be able to undertake a standardised examination of as many children as possible and maximum co-operation is best achieved by an experienced clinician. Experience allows the clinician to cope with unpredictable responses and helps with patience and persistence. A flexible approach is necessary and all efforts should be made to avoid distress.

Two support workers are required and one of these should be familiar with the school or the children. The school nurse can be invaluable in providing advice which may help with children's co-operation.

4.2 Conduct

The survey should, as far as possible, follow the guidelines for mainstream surveys. Head teachers and school nurses at schools that have not been involved in surveys before may need more explanation, as they are unfamiliar with the purpose, process and practical issues. As disturbance to classes is likely to be higher than in mainstream schools, it is beneficial if all affected class teachers are fully informed.

It is likely that the process will take longer than in mainstream schools. The children may be brought for examination one by one and examination will take longer. Consideration for reducing disturbance may necessitate specific children being brought in an order decided by the school. The dignity and right to privacy of the children should be respected.

5. Preparatory communication with relevant work partners

5.1 Identifying schools

Communication with the LEA will assist with identification of special support schools which are non-residential and which exclusively take children because of their physical, mental, social or behavioural special needs. LEA websites are also good sources of lists of special support schools although some checking may be required to ensure an up to date list is being used.

All types of non-residential special support schools should be included, except short term assessment units. The following descriptors of special support schools' status may be used, and all types should be included in the local survey:

- Community Special School
- Other independent school
- Academy special converter
- Academy special sponsor led school
- Foundation special school
- Non-maintained special school
- Free special school

Funding of education at special support schools is a very complicated affair and in most cases the state provides funds for the majority of children attending independent special support schools. For this reason all types of special support schools, regardless of their funding status will be included.

As there are very low numbers of hospital schools and the numbers of 5-year-olds attending them may be very low, they should be excluded from this survey.

5.3 Gaining school co-operation

As many special support schools will be unfamiliar with dental surveys and some may have no contact with community dental services this may lead to uncertainty about the sharing of data or co-operating with requests from the NDEP fieldwork teams. It is therefore essential that colleagues within the local authority are approached to seek their support for the survey. If directors of public health

(DsPH), directors of education and directors of children's services are aware of the purpose and nature of the surveys, and can see the benefit of them, they can be supportive and ensure their colleagues feel confident to take part.

6. Sampling

The sampling unit will be local authority boundaries. In the majority of cases the geographies contain fewer than 10 schools for 5-year olds, in the remainder only a very small number may need to consider sampling schools. Most schools have small numbers of children.

Under these circumstances there is no requirement to either sample schools or to sample children.

The survey population is defined as all those children attending special support schools who have reached the age of 5, but have not had their sixth birthday on the date of examination. Children may not be grouped by age as in mainstream schools so care must be taken when specifying the subset of children to be included. Lists of all classes which may contain a child who is aged 5 on the day of examination will be used to identify the sample.

Sampling procedure - for local authorities with large numbers of special support schools:

In the very small number of cases where sampling may be indicated a sampling procedure which stratifies for size of school will be used. This is similar to the method used for surveys of 5-year-old children.

Lists of all special support schools in the local authority and rough figures for the numbers of children by age group attending each will be required as the first stage in the sampling process.

A table should be constructed that shows the distribution of 5-year-old children in all the special support schools. The second stage is to group the schools by numbers attending, and give each a unique number ready for random sampling. It is probably easiest to produce enough random numbers to give one for every school, then record the order in which they were sampled.

Special support schools within each size band should then be sampled by production of random numbers until a sufficiently large sample is produced to meet the needs of the commissioning authority, along with some substitute schools.

7. Consent

Positive consent is required and a similar method should be used as in the mainstream school survey.

Extra efforts to obtain returned consent forms may be required in view of the special needs of the children. The fieldwork team may wish to provide easy access by telephone to someone who can answer questions, use the home-school diary and school bags system to communicate with parents and seek consent as letters or additional notices about the survey can be inserted into these.

8. Personnel

8.3 Whoever carries out the examination must be trained and calibrated at the regional events.

9. General conduct of the survey

9.8 It is good practice to inform parents/guardians if a clinical condition requiring closer investigation is seen during examination, for example sepsis or extensive caries. If there is no intention to provide information about a child's clinical status, then the consent letter should be modified to reflect this.

If detailed feedback is provided for parents it should be couched in terms which respect any existing patient-clinician relationships.

10. Fieldwork

10.1 The children will be examined supine on tables with mats and the examiner seated or standing behind them whenever possible. However, the disabilities of some children will prevent a supine examination with a Daray lamp. It has to be accepted that a variety of examining approaches will be required.

Schools will have a variety of equipment to assist with positioning for eating, learning, standing and relaxation. These may include standing frames, supportive chairs, beanbags, pre-formed foam chairs and tilting wheelchairs. The examining team should use whatever position gives the highest level of co-operation along with the best access. The child's safety and comfort is the overriding consideration.

A directional head lamp, such as that worn by cavers, can be used instead of the fixed Daray lamp. It is acknowledged that this may not provide the same light levels as the standard examining lamp but some directional light, which leaves both hands free, is the next best option. A pen torch with well charged batteries may be used to provide additional light as another alternative if neither a Daray nor a headlamp are suitable.

All equipment must be robust and reliable. Thorough testing, before taking it into schools, is strongly advised.

A toothbrush may be used to encourage initial mouth opening as this is more familiar than a mouth mirror. It may be necessary to leave the brush in place as a prop while the arches are examined with a mouth mirror.

Recording non-clinical information

On the data collection sheet there is coding to accommodate children examined at special support schools (Appendix O).

Variable 4 has been added to record the type of school where the child is being examined.

- Mainstream schools should be coded 0
- Special support schools should be coded 1

Variable 11 sample group has been modified to allow for coding for special support schools. Use code 5.

Variable 12 examination status has been modified to allow for partial examinations of children in special support schools for the rare instances when an examination cannot be completed. Use code 5.

Where teeth cannot be examined because co-operation ceases the additional tooth code '#' has been provided for charting. This should only be used for children attending special support schools.

Oral health survey of 5-year-old children, 2018/19. National protocol.

Appendix R. Illustration example of Excel worksheet for mainstream primary school summary information

MAINSTREAM PRIMARY SCHOOL SURVEY						eam primary so	hools listed by	/ local authority	Numb	er of childre	n with :	Number of children WITH parental consent :			
Lower-tier LA Code	Lower-tier LA Name	Name of examiner	Start date of examinations dd/mm/yyyy	End date of examinations dd/mm/yyyy	Total number of schools	Total number of 5-year-olds attending	Number of schools visited	Number of children from whom consent sought (sample size)	Parental consent supplied	Parental consent refused	Form not returned	Examined	Child absent	Child refused	
E07000032	Amber Valley	A.N.Other	12/10/2016	03/04/2017	54	2784	20	375	287	21	67	267	16	4	
E07000033	Bolsover	A.N.Other	06/11/2016	02/03/2017	18	1500	18	320	260	12	48	240	17	3	
E07000034	Chesterfield	A.N.Other	25/10/2016	03/05/2017	25	2023	22	350	300	23	27	264	36	0	
E07000035	Derbyshire Dales	A.N.Other	15/11/2016	19/12/2016	40	2542	21	365	285	15	65	258	23	4	

Appendix Ri. Excel worksheet for special support school summary information

SPECIAL SUPPORT SCHOOL SURVEY						Special sup	port schools		Numb	er of childre	n with :	Number of children WITH parental consent :		
Lower-tier LA Code	Lower-tier LA Name	Name of examiner	Start date of examinations dd/mm/yyyy	End date of examinations dd/mm/yyyy	Total number of schools	Total number of 5-year-olds attending	Number of schools visited	Number of children from whom consent sought (sample size)	Parental consent supplied	Parental consent refused	Form not returned	Examined	Child absent	Child refused